Germany

Aareal Bank AG

Mortgage Pfandbriefe Update

Ratings/Outlook

Mortgage Pfandbriefe AAA/Stable

Rating Rationale

IDR/Outlook	BBB+/Stable
IDR uplift	2 notches
Payment continuity uplift	4 notches
Tested Rating on a probability	AA+
of default basis	
Recovery given default uplift	1 notch
Covered Bond Rating	AAA
OC Fitch considers in analysis	28.5
(%)	
AAA breakeven OC (%)	27.5

Key Data

	July 2017
Asset type	Mortgage
Cover assets (EURbn)	14.3
Pfandbriefe (EURbn)	10.7
Nominal OC (%)	33.7
WAL of assets (years)	3.4
WAL of liabilities (years)	4.3

Related Research

Fitch Affirms Aareal Bank AG's Mortgage Pfandbriefe at 'AAA' on WI's Pfandbriefe Transfer (January 2018)

Aareal Bank AG (April 2017) Fitch 2018 Outlook: Covered Bonds (December 2017)

Covered Bonds Surveillance Snapshot (October 2017)

'B' Portfolio Loss Rates for Covered Bonds (September 2017)

Analysts

Thomas Kaber +49 69 768 076 172 thomas.kaber@fitchratings.com

Vessela Krmnicek, CFA +49 69 768 076 298 vessela.krmnicek@fitchratings.com

Key Rating Drivers

No Buffer Against IDR Downgrade: The 'AAA' rating of the covered bonds is based on Aareal Bank AG's (Aareal) Long-Term Issuer Default Rating (IDR) of 'BBB+', an IDR uplift of two notches, a Payment Continuity Uplift (PCU) of four notches, a one-notch recovery uplift and the overcollateralisation (OC) Fitch relies upon of 28.5%, which provides more protection than the 'AAA' breakeven OC of 27.5%. The Outlook is Stable.

The rating follows Fitch Ratings' assessment of Aareal's mortgage Pfandbriefe programme after the transfer of Westdeutsche Immobilienbank's (WI) cover assets and outstanding mortgage Pfandbriefe to Aareal, which took place on 30 June 2017.

Credit Loss Decreased but Still High: The credit loss component dropped to 21.1% (24.5%) due to the improved credit quality of the US and Canadian commercial real estate (CRE) portfolio, which accounts for about 20% of the CRE portfolio. The inclusion of 5% residential mortgages further contributed to lower loss expectations.

Compressed Excess Spread: The cash flow valuation rose to 5.2% from 1.4% in the previous analysis. The increase mirrors the compression of the programme's excess spread following the Pfandbrief programme merger. WI's Pfandbriefe carry a higher weighted average (WA) coupon than Aareal's. Fitch expects this effect to diminish over the next 12 months as most of WI's Pfandbriefe will mature by the end of 2018.

Programme Highlights

Internationally Diversified Pool: Following the inclusion of WI's cover pool, the non-German exposure accounts for 76% (previously 85%). Furthermore, the WA loan-to-value (LTV) improved to 37% (previously: 38%). It remains more diversified than peers with notable exposures to the US (20%), France (14%) and the UK (13%). Aareal's CRE pool has also become more granular as the share of the top 10 financings has shrunk to 11.4% from 13.3%, which is in line with peers.

Highly Seasoned Residential Portfolio: The integrated residential portfolio is largely comparable with peers, as all properties are spread over Germany without significant concentrations. The WA seasoning of about 12 years significantly exceeds peers and yields the lowest WA LTV of only 36%.

Prepayment Scenario Limits Asset Sales: The asset disposal loss component of 1.1% underlines the well-matched asset and liability profile. The programme is vulnerable towards high prepayment scenarios, which limits the need to model asset sales but at the same time reduces available excess spread. This increases the cash flow valuation component.

Criteria Variations: See Page 3 of this report for a detailed explanation on the criteria variations applied in the analysis for Aareal's mortgage Pfandbriefe.

www.fitchratings.com 30 January 2018

Cover Pool

Characteristics: July 2017

	-
Total balance (EURbn)	14.3
Commercial	12.0
Residential	0.8a
Substitute assets	1.5
Number of loans	13,296
Number of borrowers	11,136
Number of properties	12,662
• •	
Interest rate type - CRE	
(%)	
Floating rate	59
Fixed rate	41
Repayment type - CRE	
(%)	
Bullet/interest only	83
Amortising	17
•	
CRE - seasoning (years)	5.3
CRE – top 10 exposures	11.4
(%)	
` '	

Currency breakdown (EURbn)^b

	Assets	Pfandbriefe
EUR	13.0	9.9
USD	1.0	0.8
GBP	0.2	0.0

a Includes loans secured by multifamily properties
^b Post-swap exposures above EUR100m

Related Criteria

Covered Bonds Rating Criteria (December 2017)

Global Bank Rating Criteria (November 2016)

Covered Bonds and CDOs Public Entities' Asset Analysis Rating Criteria (December 2017)

Structured Finance and Covered Bonds Country Risk Rating Criteria (September 2017)

Structured Finance and Covered Bonds Counterparty Rating Criteria (May 2017)

Structured Finance and Covered Bonds Counterparty Rating Criteria: Derivative Addendum (May 2017)

Fitch's Cover Asset Refinancing Spread Level (RSL) Assumptions - Excel File (October 2017)

Structured Finance and Covered Bonds Interest Rate Stresses Rating Criteria (February 2017)

Fitch's Interest Rate Stress Assumptions for Structured Finance and Covered Bonds Excel File (February 2017)

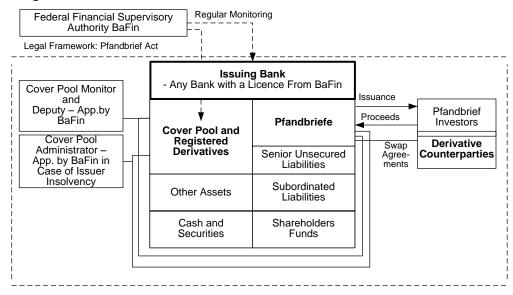
Fitch's Foreign-Currency Stress Assumptions for Residual Foreign-Exchange Exposures in Covered Bonds and Structured Finance - Excel File (October 2017)

U.S. and Canadian Multiborrower CMBS Rating Criteria (May 2017)

SME Balance Sheet Securitisation Rating Criteria (March 2017)

Commercial Real Estate Loans Securing Covered Bonds Rating Criteria (November 2017)

Diagram of a Pfandbrief Issuance



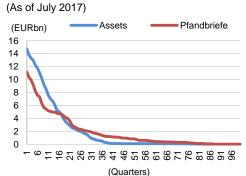
Source: Fitch

Fitch Default Model Output (%)

Rating level	AAA	AA+	AA
Rating Default Rate (RDR)	87.6	86.9	86.3
Rating Recovery Rate (RRR)	76.8	81.7	86.6

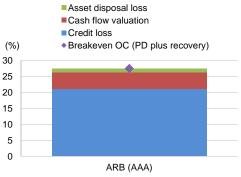
Source: Fitch

Amortisation Profile



Source: Fitch/Aareal

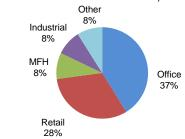
Breakeven OC Components



Source: Fitch

Commercial Real Estate - Property

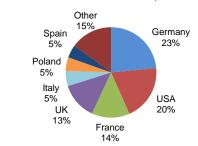
(% of commercial real estate assets)



Source: Fitch/Aareal

Commercial Real Estate - Property Location

(% of commercial real estate assets)



Source: Fitch/Aareal

Source: Fitch/Aareal

Covered Bonds



Criteria Variations

Fitch has applied a variation to the "Covered Bonds Rating Criteria", published on 1 December 2017. Substitute assets that may vary in quantity and in nature are generally not included when calculating the refinancing spread levels for a specific programme. As Aareal commits to holding at least EUR700 million of such assets at any time, we included an amount up to this level included in the calculation of the refinancing spread levels. The application of this variation has not affected the programme's rating.

Covered Bonds



The ratings above were solicited and assigned or maintained at the request of the rated entity/issuer or a related third party. Any exceptions follow below.

ALL FITCH CREDIT RATINGS ARE SUBJECT TO CERTAIN LIMITATIONS AND DISCLAIMERS. PLEASE READ THESE LIMITATIONS AND DISCLAIMERS BY FOLLOWING THIS LINK: HTTPS://FITCHRATINGS.COM/UNDERSTANDINGCREDITRATINGS. IN ADDITION, RATING DEFINITIONS AND THE TERMS OF USE OF SUCH RATINGS ARE AVAILABLE ON THE AGENCY'S PUBLIC WEB SITE AT WWW.FITCHRATINGS.COM. PUBLISHED RATINGS, CRITERIA, AND METHODOLOGIES ARE AVAILABLE FROM THIS SITE AT ALL TIMES. FITCH'S CODE OF CONDUCT, CONFIDENTIALITY, CONFLICTS OF INTEREST, AFFILIATE FIREWALL, COMPLIANCE, AND OTHER RELEVANT POLICIES AND PROCEDURES ARE ALSO AVAILABLE FROM THE CODE OF CONDUCT SECTION OF THIS SITE. FITCH MAY HAVE PROVIDED ANOTHER PERMISSIBLE SERVICE TO THE RATED ENTITY OR ITS RELATED THIRD PARTIES. DETAILS OF THIS SERVICE FOR RATINGS FOR WHICH THE LEAD ANALYST IS BASED IN AN EU-REGISTERED ENTITY CAN BE FOUND ON THE ENTITY SUMMARY PAGE FOR THIS ISSUER ON THE FITCH WEBSITE.

Copyright © 2018 by Fitch Ratings, Inc., Fitch Ratings Ltd. and its subsidiaries. 33 Whitehall Street, NY, NY 10004. Telephone: 1-800-753-4824, (212) 908-0500. Fax: (212) 480-4435. Reproduction or retransmission in whole or in part is prohibited except by permission. All rights reserved. In issuing and maintaining its ratings and in making other reports (including forecast information), Fitch relies on factual information it receives from issuers and underwriters and from other sources Fitch believes to be credible. Fitch conducts a reasonable investigation of the factual information relied upon by it in accordance with its ratings methodology, and obtains reasonable erification of that information from independent sources, to the extent such sources are available for a given security or in a given jurisdiction. The manner of Fitch's factual investigation and the scope of the third-party verification it obtains will vary depending on the nature of the rated security and its issuer, the requirements and practices in the jurisdiction in which the rated security is offered and sold and/or the issuer is located, the availability and nature of relevant public information, access to the management of the issuer and its advisers, the availability of pre-existing third-party verifications such as audit reports, agreed-upon procedures letters, appraisals, actuarial reports, engineering reports, legal opinions and other reports provided by third parties, the availability of independent and competent third-party verification sources with respect to the particular security or in the particular jurisdiction of the issuer, and a variety of other factors. Users of Fitch's ratings and reports should understand that neither an enhanced factual investigation nor any third-party verification can ensure that all of the information Fitch relies on in connection with a rating or a report will be accurate and complete. Ultimately, the issuer and its advisers are responsible for the accuracy of the information they provide to Fitch an

The information in this report is provided "as is" without any representation or warranty of any kind, and Fitch does not represent or warrant that the report or any of its contents will meet any of the requirements of a recipient of the report. A Fitch rating is an opinion as to the creditworthiness of a security. This opinion and reports made by Fitch are based on established criteria and methodologies that Fitch is continuously evaluating and updating. Therefore, ratings and reports are the collective work product of Fitch and no individual, or group of individuals, is solely responsible for a rating or a report. The rating does not address the risk of loss due to risks other than credit risk, unless such risk is specifically mentioned. Fitch is not engaged in the offer or sale of any security. All Fitch reports have shared authorship. Individuals identified in a Fitch report were involved in, but are not solely responsible for, the opinions stated therein. The individuals are named for contact purposes only. A report providing a Fitch rating is neither a prospectus nor a substitute for the information assembled, verified and presented to investors by the issuer and its agents in connection with the sale of the securities. Ratings may be changed or withdrawn at any time for any reason in the sole discretion of Fitch. Fitch does not provide investment advice of any sort. Ratings are not a recommendation to buy, sell, or hold any security. Ratings do not comment on the adequacy of market price, the suitability of any security for a particular investor, or the tax-exempt nature or taxability of payments made in respect to any security. Fitch receives fees from issuers, insurers, guarantors, other obligors, and underwriters for rating securities. Such fees generally any from US\$1,000 to US\$75,000 (or the applicable currency equivalent) per issue. In certain cases, Fitch will rate all or a number of issues issued by a particular issuer, or insured or guaranteed by a particular insurer or guarantor, for a single a

For Australia, New Zealand, Taiwan and South Korea only: Fitch Australia Pty Ltd holds an Australian financial services license (AFS license no. 337123) which authorizes it to provide credit ratings to wholesale clients only. Credit ratings information published by Fitch is not intended to be used by persons who are retail clients within the meaning of the Corporations Act 2001.