

Fixed Income Presentation Q3 2021 results



Agenda

- (1) Introduction of Aareal Bank
- (2) Highlights
- (3) Overview of Investment Agreement and Takeover Offer by Bidder Company
- (4) Group Results
- (5) Segments
- (6) Capital, Funding & Liquidity
- (7) Fostering Real Estate's ESG transition Green Bonds
- (8) Outlook
- (9) Key Takeaways
- Appendix



Introduction of Aareal Bank



Aareal Bank Group

The new lineup - THREE segments



Structured Property Financing (SPF)

Commercial real estate financing solutions across 3 continents: Europe, North American and Asia/Pacific

Diverse property types

- Hotels, logistics, offices, retail, residential and student housing
- Additional industry experts in hotels, logistics and retail properties

Investment finance

- Single asset, portfolio, value add
- Portfolio size: c.€ 29,6 bn; average LTV: 59%

Banking & Digital Solution (BDS)

Integrated payment transaction system for the housing industry (market-leading) and the utility sector

Financial solutions

- Payment processing provider
- Deposit bank

Software solutions

- Intelligent solutions to improve connectivity and efficiency for bank and non-bank customers
- Average deposit volume of € 11.9 bn in Q3 2021

Aareon

European leader for real estate software, 60+ years in the market serving c.3k customers and 10m+ units with 40 locations in DACH, Netherlands, France, Nordics and UK

Mission-critical ERP and broad set of modular Digital Solutions built on a cloud-enabled PaaS platform

Sustainable and resilient business model with strong downside protection delivers decades of consistent profitable growth

Experienced leadership team combining deep software expertise and longstanding real estate experience with a strong M&A roll-up track-record

"Accelerate"

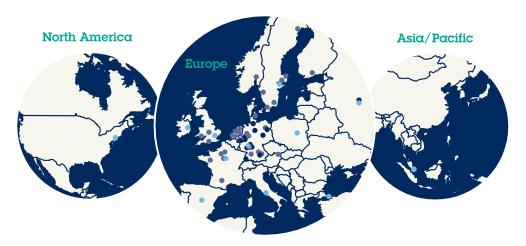
"Activate"

"Elevate"



Aareal Bank Group

One Bank – three segments – three continents



Structured Property Financing

Aareal Bank, Real Estate Structured Finance: Dublin, Istanbul, London, Madrid, Moscow, New York, Paris, Rome, Singapore, Stockholm, Warsaw, Wiesbaden | Aareal Estate AG: Wiesbaden

Banking & Digital Solutions

Aareal Bank, Consulting/Services Bank: Berlin, Essen, Wiesbaden | Aareal First Financial Solutions AG: Mainz | Deutsche Bau- und Grundstücks-AG: Berlin, Bonn, Düsseldorf, Frankfurt/Main, Freiburg, Hamburg, Hanover, Leipzig, Moscow, Munich | plusForta GmbH: Berlin, Düsseldorf

Aareon

Aareon: Amsterdam, Augsburg, Berlin, Bochum, Coventry, Dortmund, Emmen, Enschede, Gorinchem, Grathem, Hamburg, Hattingen, Helsinki, Hückelhoven, Karlskrona, Kiel, Lund, Mainz, Meudon-la-Forêt, Mölndal, Munich, Nantes, Norrtälje, Orléans, Oslo, Paris, Piteå, Southampton, Stockholm, Stuttgart, Swansea, Toulouse, Utrecht, Vienna



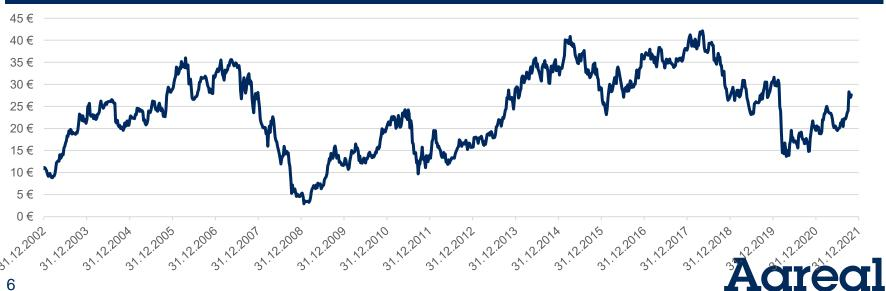
Aareal's ownership structure

100% Free Float

Aareal Bank AG

- Listed in the German SDAX
- 59,857,221 outstanding shares
- 100% free float
- 3,115 employees
- Balance Sheet: 46.8 bn €
- Flat hierarchies

Stock performance since 01. Jan 2003



Aareal Bank Ratings

Fitch Ratings.



Issuer Default Rating 1)	BBB+		
Short-term	F2		
Deposit Rating 1)	A-		
Senior Preferred 1)	A-		
Senior non Preferred 1)	BBB+		
Viability Rating ¹⁾	bbb+		
Subordinated Debt 1)	BBB-		
Additional Tier 1 1)	ВВ		

Issuer Rating	A3
Short-term Issuer Rating	P-2
Bank Deposit Rating	A3
Baseline Credit Assessment	baa3
Mortgage Pfandbriefe	Aaa

Fitch Ratings - Frankfurt am Main - 17 No Ratings has affirmed AarealBank AG's Lo Issuer Default Rating (IDR) at 'BBB+' with Outlook and Viability Rating (VR) at 'bbb+ rating actions is below.

1) Rating changes as of 27.03.2020

Fitch has downgraded Aareal Bank AG's Long-Term IDR to 'BBB+ and placed Aareal's VR, Long-Term IDR, DCR and debt ratings on RWN

Fitch Ratings - Frankfurt am Main - 17 Nov 2021: Fitch Ratings has affirmed Aareal Bank AG's Long-Term Issuer Default Rating (IDR) at 'BBB+' with Negative Outlook and Viability Rating (VR) at 'bbb+'. A full list of rating actions is below.



Highlights



Aareal

Highlights

Good Q3 results demonstrate continued positive development

	Still uncertain environment	 Gradually normalising environment supporting positive development Covid-19 related uncertainties continue, esp. for the running winter quarte Swoosh scenario expected to remain intact (economic recovery) 					
Aareal Bank Group	Encouraging performance	 Successfully executing our strategy - significant top line driven profit increase continued Strong NII development based on profitable, risk conscious portfolio growth LLP as expected still above normalised average due to remaining Covid-19 related uncertainties SPF: - Strong new business with attractive margins further supporting growth plan Portfolio-YoD significantly recovered Portfolio volume already above original YE-target BDS: - NCI further increased Deposit volume at high level Aareon: - Successful M&A activities Sales revenue growth still diluted by Covid-19 					
	Outlook	 Operating profit target for 2021 confirmed, FY-tax rate as communicated between 50% - 60% expected The Bank invited to an EGM to be held on 9 Dec. 2021 for shareholders to vote on the second tranche of the dividend for the 2020 financial year amounting to 1.10 € per share. However the discussions with Centerbridge and Advent are still ongoing. In the event of an offer being submitted the dividend proposal for the EGM might be reassessed 					



Overview of Investment Agreement and Takeover Offer by Bidder Company with Participation of Advent International and Centerbridge Partners

November 23, 2021

Executive summary – Key Highlights from the Announcement

- Aareal Bank concluded investment agreement with a bidder company¹ ("**Bidder**") indirectly held by PE funds managed and advised by Advent International, Centerbridge Partners and co-investors ("**Investors**") for terms of a voluntary public tender offer to acquire all outstanding Aareal Bank shares
- 2 Bidder highly supportive of "Aareal Next Level" strategy and existing Aareal Bank Group composition
- Intention to accelerate growth initiatives launched under "Aareal Next Level" strategy across all three divisions;

 Management's business plan for next 5 years envisages staff expansion in relevant divisions and is supported by Bidder
- Investments in growth set to be financed henceforth through retained profits² proposal for dividend payment withdrawn from agenda for EGM on 9 December; Additional equity potentially available from Bidder if required to facilitate further growth beyond envisaged business plan, subject to customary approvals
- Investors' sector expertise, experience and market access will support Aareal Bank Group's accelerated growth ambitions
- Launch of public tender offer by Bidder following approval of offer document by BaFin expected by mid December Cash consideration of €29.00 per Aareal Bank share represents a premium of c. 35% over 3 months VWAP³
- 7 Unanimous support by Aareal Bank's Management Board and Supervisory Board
- Offer considered highly beneficial for further development of Aareal Bank Group and its stakeholders⁴
- Two expert opinions commissioned from two investment banks confirm offer price as fair
- Aareal Bank provides shareholders with opportunity to decide in favor of this offer



¹ Bidder to be renamed to Atlantic BidCo GmbH

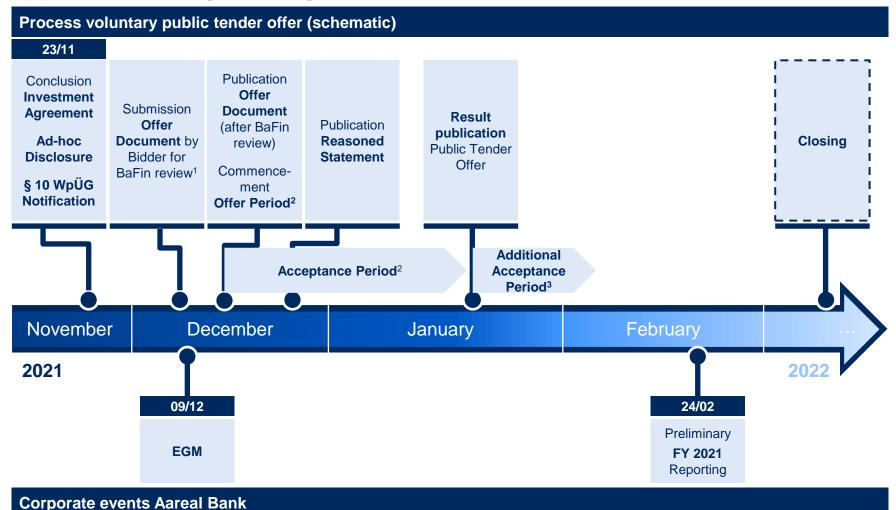
^{2 &#}x27;Retention of dividend' policy not applying to payments in context of AT1 instruments

³ VWAP = Volume weighted average share price for the 3 months period preceding the confirmation of talks between Aareal and potential investors in the ad hoc disclosure of 7 October 2021

⁴ Subject to reasoned opinion of Management Board / Supervisory Board

Envisaged timeline with regard to voluntary public tender offer

In case of successful voluntary public tender offer and receipt of required approvals closing envisaged around mid 2022



¹ BaFin review period 10 – 15 working days

² Minimum Acceptance Period of 5 weeks

In case of reaching minimum acceptance threshold, 2 weeks additional tender period

Supporting and enhancing "Aareal Next Level" strategy

Aareal to leverage on expertise and global market access

Significant investments to drive organic and inorganic growth financed through retained profits

"ACTIVATE"

Structured Property Financing

Increase portfolio volume over c. 5 years to up to €40bn respecting existing risk policy

Growth fueled by Bank's traditional asset classes and property types, but also by tapping new and attractive property types and adjacent segments, maintaining conservative risk / return profiles; Continuing growth of lending volume in accordance with Bank's existing ESG criteria

"ELEVATE"

Banking & Digital Solutions

Significantly grow commission income and asset light business

Acceleration and support for execution of organic growth and implementation of an M&A roadmap, leveraging on significant M&A expertise, global market access through the network of the Investors

"ACCELERATE" Aareon

Support Value Creation Programme and enhance M&A roadmap developed with Advent

Fund further growth by M&A activities through additional capital beyond envisaged initiatives already agreed with Advent

Funding and capital

Intention to maintain robust capital base and a long-term senior preferred rating of at least A-by Fitch Ratings

Intention to support organic and inorganic growth across all segments by waiving dividend payments¹ in the years to come; Additional equity potentially available from Bidder if required to facilitate growth beyond envisaged business plan subject to customary approvals; Maintaining Aareal Bank's strong debt story

Organisation

Continuation of group wide efficiency measures in organisation, processes & infrastructure

Sharing of best practices with regard to organisation, processes and use of technology and increase of size of the workforce in the relevant divisions



Funding of portfolio volume to up to €40bn over the next 5 years

Loan growth to be funded through a balanced program of diverse liability products

The public tender offer considered leverages Aareal's banking platform whilst preserving the current composition of the Group

Background: Acceleration of Aareal Next Level in the Banking Business

Acceleration of current strategy to lead to loan book expansion of up to c. €10bn

- One focus of the joint plan is the banking business, where considerable economies of scale can be realised
- Aareal Bank to broaden and diversify the volume of its portfolio, in a market phase that offers <u>many opportunities for</u> <u>attractive new business</u>, whilst maintaining its conservative risk policy
- Long-term alignment with ESG criteria

Commitment to Aareon

The investment agreement is based on the joint understanding that there will be no outflow of value from the Company by spinning off Aareal's stake in Aareon

Banking & Digital Solutions

Harbors considerable potential for further capital-efficient growth in net commission income

Intended expansion of payments services core offering – also through further M&A activities, and supported by the investors' market access and attractive cooperation models, also with their portfolio companies

Funded Through a Mix of Measures

Equity Financing

The corresponding equity required will be through retained earnings

 Beyond organic capital generation, the Bidder is generally prepared to provide additional equity if required, to facilitate growth beyond the joint business plan

Debt Investor Considerations

A diverse mix of liability products will be available to Aareal and can be adjusted according to investor appetite:

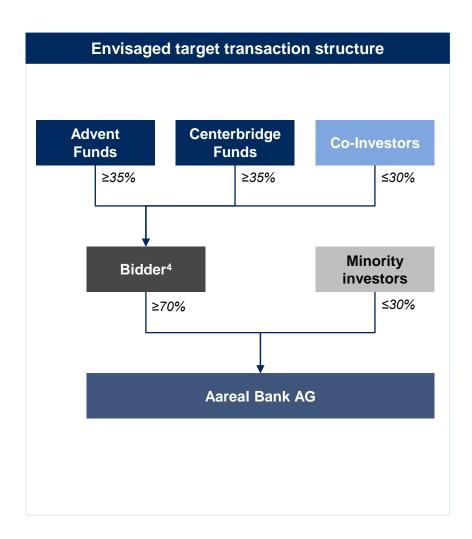
- 1) Deposits, 2) ECPs 3) Public Transactions 4) Private Placements
- Commitment to maintain or even improve robust capital base. Aim is to drive higher capital ratios compared to the standalone plan despite accelerated growth through retained earnings
- Retention of a Fitch long-term senior debt rating of at least A-
- Frequent debt issuance including benchmarks to fund the accelerated growth strategy and enhance the market liquidity of issued debt instruments
- It is planned to issue Public Transactions, Private Placements and ECPs in a "green" and "conventional" format



Key transaction terms and structure

Key transaction terms

- Voluntary public tender offer to acquire all outstanding Aareal Bank shares for a cash consideration of €29.00 per share
 - Premium to unaffected 3M VWAP¹: c. 35%
- Transaction implies an Equity Value of c. €1.736bn for Aareal Bank Group
 - Implied 2022 P/E²: ~16.1x
 - Implied P/B³: ~0.65x
- Key offer conditions:
 - Minimum acceptance threshold of 70%
 - Anti-trust clearances and regulatory approvals
 - Other customary offer conditions
- In case of a successful voluntary public tender offer Bidder will hold a majority of all outstanding Aareal Bank shares



¹ VWAP = Volume weighted average share price for the 3 months period preceding the public announcement of talks between Aareal and potential investors in the ad hoc disclosure of 7 October 2021



² Based on VARA consensus as of 03rd November 2021 with a consensus EPS of €1.80 for FY 2022

³ Based on IFRS equity attributable to Aareal Bank shareholders of € ~2,673mn as of 30.09.2021

⁴ Direct or indirect participation of investors

Summary of transaction

Public tender offer considered highly beneficial for further development of Aareal Bank Group and for its stakeholders¹

Shareholders

- Realizing fair cash consideration of €29.00 per share with a c. 35% premium to 3 months VWAP²
- Immediate monetization of substantial part of Aareal's future value upside

Debt investors

- Maintain or even improve robust capital base, even higher capital ratios compared to stand-alone plan despite accelerated growth by retention of profits³ to fund growth
- Intended preservation of a Fitch Ratings long-term senior preferred rating of at least A-
- Frequent debt issuance ("green" and "conventional") incl. benchmarks to fund the accelerated growth strategy enhancing market liquidity of issued debt instruments

Customers

- Expansion of product and service portfolio in all three segments to enhance client-centric offering
- Clients to benefit from broader product and service offering and enhanced innovative power this
 is made possible by access to investors' additional expertise in all three segments
- Development into adjacent markets and leveraging existing partner network

Employees

- Increase size of workforce in relevant Aareal Bank Group's divisions
- Expansion and growth of Aareal Bank Group across all three divisions ensuring sustainable longterm success of group
- Acceleration of Aareal Bank's growth strategy "Aareal Next Level"

Aareal Bank Group

- Leveraging Aareal Bank Group's platform
- Preservation of current composition of Aareal Bank Group



² VWAP = Volume weighted average share price for the 3 months period preceding the confirmation of talks between Aareal and potential investors in the ad hoc disclosure of 7 October 2021

Group Results



Aareal

Group Results

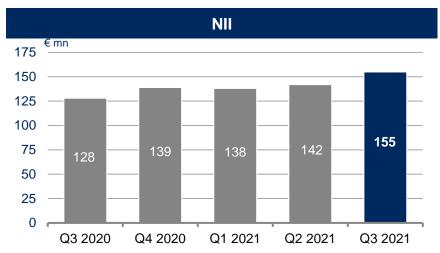
Successfully executing our strategy - significant top line driven profit increase continued

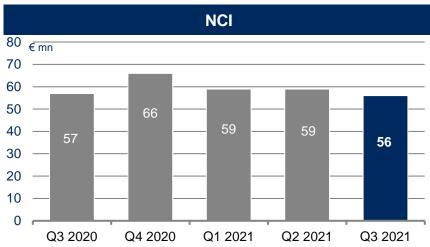
€ mn	Q3 '20	Q4 '20	Q1 '21	Q2 '21	Q3 '21	9M '20	9M '21	2021-Comments
Net interest income	128	139	138	142	155	373	435	Strong NII development based on profitable, risk conscious portfolio growth
Loss allowance	61	177	7	33	39	167	79	LLP as expected still above normalised average due to remaining uncertainties
Net commission income	57	66	59	59	56	168	174	9M growth driven by Aareon's recurring revenue and M&A. Sales revenue growth still diluted by Covid-19
Derecognition result	3	9	0	8	7	19	15	Positive effects from early loan repayments in line with expectations
FV- / hedge-result	-2	-19	-4	-2	-5	-7	-11	Q3 incl. € -7 mn value adjustments (NPLs)
Admin expenses	114	117	150	118	125	352	393	Cost discipline maintained; 9M increase mainly driven by Aareon growth and lower Covid-19 related underspend
Others	0	-1	-4	-15	1	-10	-18	
Operating profit (EBT)	11	-99	32	41	50	24	123	Successfully executing our strategy - significant top line driven profit increase continued
Income taxes	10	-13	11	29	27	7	67	FY-tax rate as communicated between 50% - 60% expected
Minorities	1	3	1	1	0	2	2	
AT1	4	4	4	3	3	12	10	
Consolidated net income allocated to ord. shareholders	-4	-93	16	8	20	3	44	
Earnings per share (€)	-0.05	-1.56	0.27	0.13	0.33	0.06	0.73	



Net interest income (NII) / Net commission income (NCI)

Strongest NII in 4 years





Strong NII development based on profitable, risk conscious portfolio growth

- Significant NII increase of >20% vs Q3/20, FY-guidance increased
- 9M NII up by € 62 mn (+16%) reflecting successful execution of our strategy on both sides of the B/S
- Q3 TLTRO contribution of € 7 mn vs. € 4 mn in Q3/20 (9M/21: € 19 mn vs. 9M/20: € 4 mn)
- Strong new business generation with good margins well above plan leveraging market opportunities
- Portfolio already increased above original YE-target

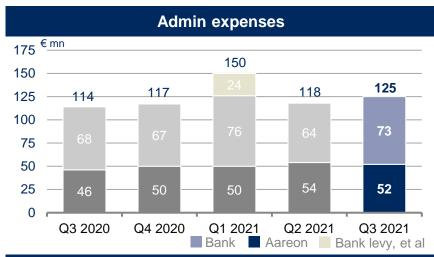
9M growth driven by recurring revenue and Aareon's M&A (9M/21: € 174 mn, 9M/20: € 168 mn). Sales revenue growth still diluted by Covid-19

- Aareon:
 - 9M sales revenue increased (incl. M&A) despite ongoing Covid-19 impact on professional service
 - NCI affected by seasonally earlier revenue recognition in Q2
 - Q4 regularly boosted by seasonal effects
- BDS continues positive underlying development towards defined target



Admin expenses / Loan loss provisions (LLP)

Cost discipline maintained; LLP as expected still slightly above normalised average due to remaining uncertainties



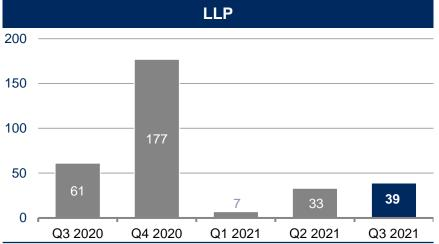


Bank:

- Lower Covid-19 related underspend
- Figures include transformation costs of € 1 mn in Q3/21 (Q3/20: € 0 mn) for "Aareal Next Level"

Aareon:

 Increase vs. Q3/20 driven by investments in organic growth (Value creation program) and M&A activities



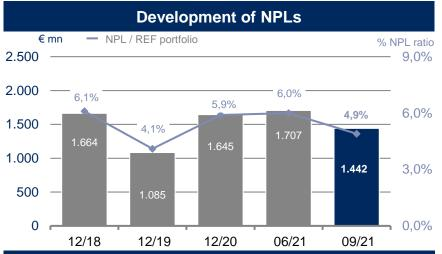
LLP as expected still above normalised average due to remaining uncertainties

- Q3-LLP significantly below last year's Covid-19 burdened level
- Total Q3-LLP of € 46 mn incl. € 7 mn value adjustments in FVPL-line
- Despite 9M development confirming guidance for FY 2021 incl. FVPL. Uncertainties ongoing especially for the running winter quarter

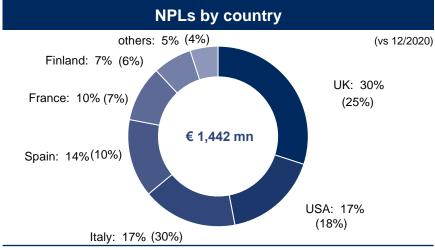


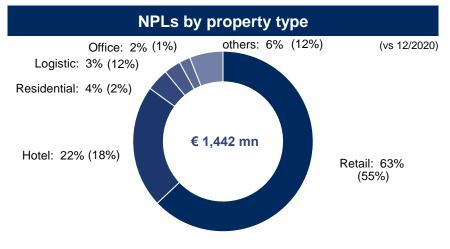
Non performing loans (NPL)

NPLs reduced by concluded Italian de-risking initiative



- Close and dedicated monitoring of exposure continued
- Significant reduction in Q3 mainly driven by concluded Italian de-risking initiative as already communicated
 - ➤ NPL-ratio reduced to 4.9%







Segments



Business environment recovering step by step

Business Environment

General observations

- Economic recovery ongoing, however impacted by:
 - Existing delta variant and potential new variants, which may lead to additional challenges
 - Speed of vaccination is slowing down and boosters may be needed
 - Delivery chains are slow to recover to pre Covid-19 levels
 - Inflation driven rise in energy prices
- Transaction volumes are further increasing across the globe, but are still below pre Covid-19 levels
- Significant increase of national budget expenditures and corresponding deficits
- Inflation rates are rising across the globe, increasing the likelihood of intervention by corresponding central banks
- Fed is expected to start tapering activities this winter to counter rising inflation rates

Our portfolio

- Lockdowns have been lifted and urban life is normalising around the world
- People are catching up with their (social) life: dining, shopping, vacation
- Pressure on CREF-portfolio is declining and KPIs are picking up

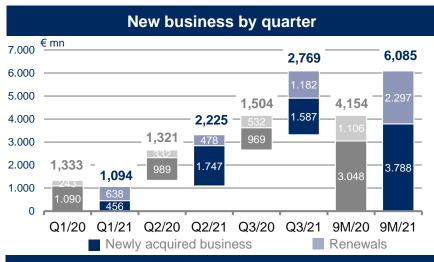


Impact on asset classes

Hotel	 Hotels back open after lockdown measures have been lifted around the world Performance improvement driven by national and international tourism Business travel picking up and is expected to further increase during 2022 Conference bookings for the next few years show positive and promising trend Filling open positions due to labour shortage remains major focus
Retail	 Retail parks showed stable cash flows during the crisis, malls are recovering Market value decline is bottoming out – first transactions with stabilised values Declining demand for space, primarily in B- and C-locations, due to a greater focus on online retail and quality rather than quantity Structural change caused by online retailing = increased omnichannel development
Logistic	 Supply chain problems will lead to an increased need for buffer capacities in the future Increasing importance of online trading Original speed of growth accelerated by Covid-19 Rising importance of last-mile-logistics due to demands for fast delivery
Office	 General trend towards more office presence Lower space demands due to more home office partially compensated by hygiene rules Increasing demands for flexible space options to enable hybrid working models Buildings must be "sustainable" or be adaptable via investments



Strong new business further supporting growth plan



Q3 new business by country



Newly acquired business in Q3

- Strong new business generation with good margins leveraging market opportunities
- Pre-FX margins of >230 bps leading to a
 Ø-YtD margin of ~225 bps well above plan
- Conservative Ø-LTV of 57% after 9M
- Further green loans governed acc. to "Green Finance Framework" totalling € >275 mn
- FY-new business target of € 7 bn € 8 bn, upper end of range expected

Q3 new business by property type





More than 20% of the portfolio fulfills Aareal's demanding Green Finance Framework

Aareal Green Finance Framework (GFF) in place

Green Building(s):

Requirements to qualify as green buildings

- Meets EU Taxonomy criteria
 and / or
- Certified with an above-average rating from BREEAM, LEED, DGNB, HQE, Green Star, NABERS and / or
- Meets requirements as nearly zero-energy building (nZEB) / thresholds as defined in Aareal GFF



Agreement:

Customer agrees to

Maintaining "Aareal Green Finance Framework" requirements during the term of the loan



Green Loan:

Combination of

- Green Building(s)¹⁾
 and
- Agreement

Achievements:

- After screening the majority of the CREF-portfolio ~65% thereof are identified as certified via building and/ or energy performance certificates - more than 2/3 have so far been validated & documented in the systems
- More than 20% of the portfolio fulfils the above-average demanding Green Building criteria acc. to Aareal's GFF
- Green Loan new business volume amounts to
 € >275 mn since launch of offering in June 2021
- ARL joined PCAF²⁾ to report emissions of CREF portfolio within three years



Our way forward:

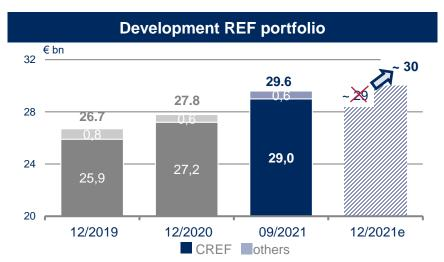
- Continue screening / documentation of portfolio for environmental portfolio data
- 2. Foster financing of green assets
- 3. Derive target KPI (e.g. "Share of green assets in CREF portfolio")
- 4. Improve extent, level of detail and quality of ESG-data (full transparency by end of 2022)
- 5. Regularly report on progress

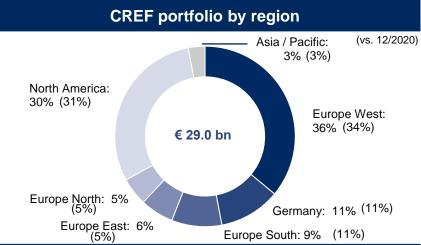


¹⁾ All buildings within a financing have to qualify as green buildings according to Aareal GFF

²⁾ Partnership for Carbon Accounting Financials

Portfolio already above original YE-target

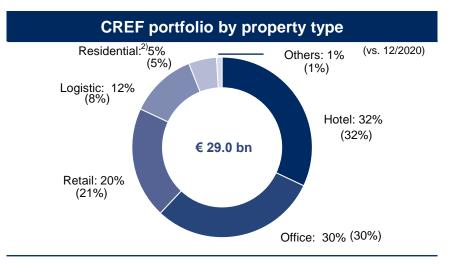




€ 29.6 bn by end of Q3
YE-portfolio target increased to € ~30 bn (from originally € ~29 bn)

 By leveraging market opportunities focusing on healthy risk-return profile REF-portfolio already increased to

- Sticking to overall country and asset diversification with increasing importance of logistics financings, as well as portfolios for risk improvement due to cross collateralisation
- Deal pipeline well filled with KPIs at or better than plan

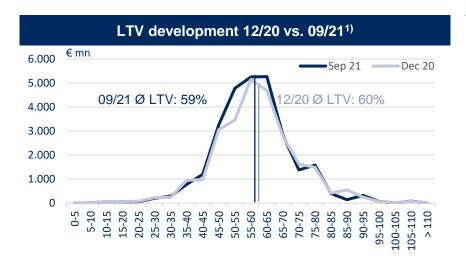




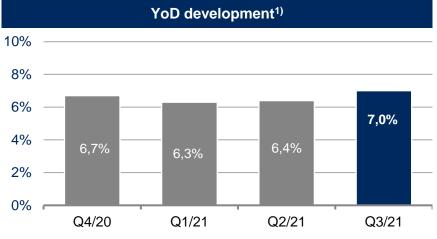
Performing CREF-portfolio only (exposure)

²⁾ Incl. Student housing (UK & Australia only)

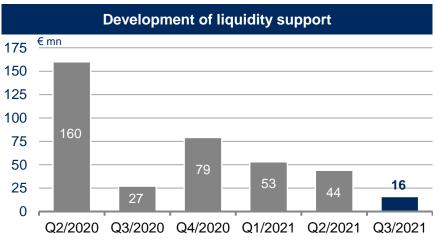
Gradually normalising environment



- Ø-portfolio LTV¹⁾ further improved vs. YE 2020 figures
- Ø-portfolio YoD¹) significantly up at 7.0%
- Correspondingly, demand for liquidity support further declined in Q3

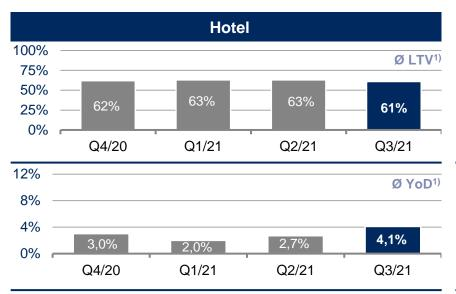








Update on hotel- and retail portfolio





- The US has lifted the travel ban for international arrivals as of November 8th, marking a significant change in policy
- The average LTV has further improved to 61% for the portfolio, as performance and visibility increase
- YoD's have risen markedly to above YE-level of 2020, with further uplift expected by YE

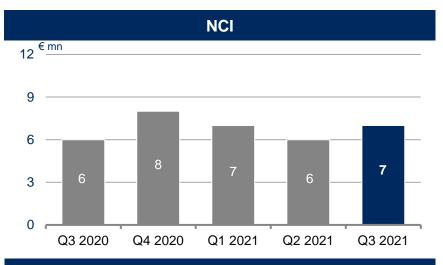
- Borrowers continue to adapt to the circumstances, working on and implementing new business strategies
- YoD has improved and represents a healthier overall level
- Updated valuations support further overall stabilisation of LTV level



¹⁾ Performing CREF-portfolio only (exposure)

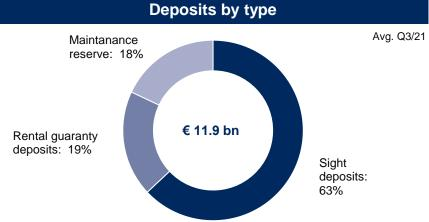
Segment: Banking & Digital Solutions

NCI further increased, deposits at high level



NCI further increased

- BDS continues positive underlying development towards defined target
- 9M-NCI further increase to € 20 mn in 9M/21
 vs. € 18 mn in 9M/20
- Q2 burdened by BGH-ruling of € ~1 mn



Deposits at high level

- YE-guidance raised to € 12 bn (from € 11 bn)
- Deposits from rental guarantees and maintenance reserves increased by € ~0.5 bn mn to € 4.4 bn vs. Q3/20
- Stable funding source during crisis continuously proven over last decade

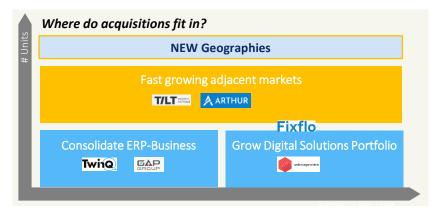


Segment: Aareon - on the way to become a "Rule of 40" company

Strong investments in M&A and VCP to achieve our 2025 targets

M&A activities: strong execution in 2021

- Building on a strong pan-European M&A roll-up platform to realise growth opportunities in our target customers
- 6 acquisitions closed in 2021 financed by hunting line



Operational business: significantly strengthened

New products based on new technologies, e.g.

- Continuation of campaign for new ERP product generation Wodis Yuneo with focus on SaaS (VCP)
- New digital solutions developed to expand Aareon Smart World – marketing and product launches started, e.g. for Al-based products

<u>DACH</u>: Further increased market share, expanded product offering and increased cross-selling potentials

- GAP-Group (10/21): ERP solution for housing industry, crossselling potential for digital solutions of Aareon Smart World
- wohnungshelden (08/21): SaaS solution for lettings process, cross-selling opportunities and expansion of product portfolio

<u>UK</u>: Increased market reach by tapping and consolidating fast-growing adjacent SMB property management market

- Tilt (07/21): SaaS property management solution
- Fixflo (05/21): SaaS digital solution for repairs workflow
- Arthur Online (01/21): SaaS property management solution

<u>NL</u>: Strong platform further expanded – new client group, increased cross-selling potential

 Twinq (05/21): SaaS solution privately owned housing management

Value Creation Program: substantial progress

Focus on transforming process to become a full SaaS company

- SaaS/subscription campaign leading to higher recurring revenues (diluting revenue growth in 2021)
- Go-to-Market: campaign for higher client value product packages started in Gerrmany in Q2, now extended to France and NL for selected customers

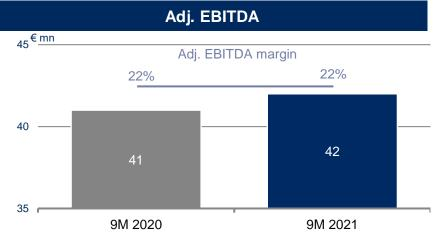


Segment: Aareon

Growth driven by increased recurring revenues and acquisitions, remaining on sustainable growth path despite temporarily lower PS



- Sales revenue increased by € 7 mn to € 195 mn (+3%)
- Digital revenues ex PS¹⁾ up 19% yoy (incl. PS up 12%)
- ERP revenues ex PS up 2% yoy (incl. PS up 1%)
- Main driver in both product groups is the increase of recurring revenues from organic growth and acquisitions in UK. NL and DACH
- PS is on a lower level due to Covid-19 impacts
- FY-revenue guidance slightly adjusted due to Covid-19 impact



- Adj. EBITDA ahead by € 1 mn to € 42 mn (+2%) margin flat yoy due to lower contribution from PS mitigated by purposeful cost-conscious measures
- EBITDA 9M 2021 adjusted by € 16 mn (9M/20: € 4 mn) from ramping-up strategic M&A roadmap and investments in New Products and VCP strategy
- FY 2021 outlook regarding Adj. EBITDA confirmed incorporating effects from M&A transactions as well as ongoing related challenges within PS

Note: Numbers not adding up refer to rounding

1) PS (Professional Services) = Consulting business

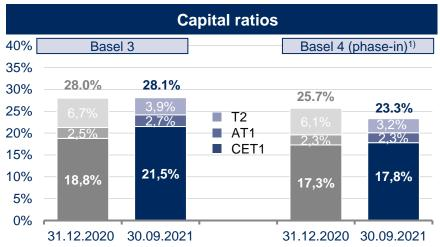


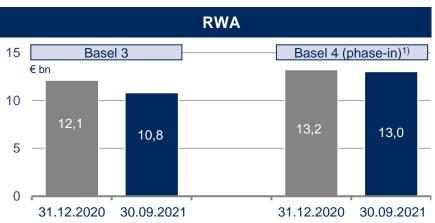
Capital, Funding & Liquidity



Capital

Solid capital position





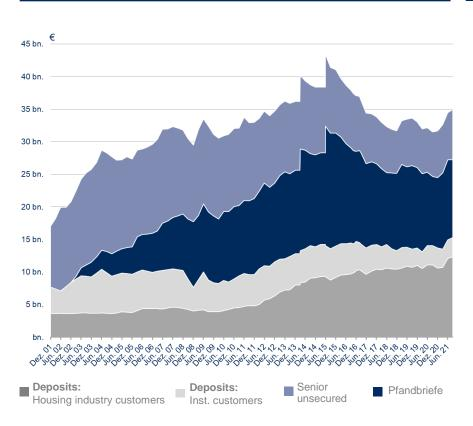
- Q3 increase in B3 and B4 (phase-in)¹⁾ CET1 ratios mainly resulting from lower RWAs
- RWA increase from strong and profitable portfolio growth more than compensated by positive effects from retroactively collateral recognition and from NPL reduction in Q3
- Following the publication of the Commission's proposal for the European implementation of B4 the standards have become more specific. To further align internal steering we currently consider to adjust the calculation of the B3 ratios accordingly from 2022 onwards
- Early redemption of € 300 mn Tier 2 Notes in Q1 reflected in total capital ratios, further optimisation potential
- Solid T1-Leverage ratio at 5.7% despite TLTRO participation and portfolio growth
- Remaining regulatory uncertainties (models, ICAAP, ILAAP, B4, etc.)



¹⁾ Underlying RWA estimate, incorporating the higher figure determined using the revised AIRBA or the revised CRSA (phased-in), based on the draft version dated 27 October 2021 of the European implementation of Basel IV by the European Commission. The conservative calculation of the material impact upon Aareal Bank is subject to the final EU implementation as well as the implementation of additional regulatory requirements, such as the EBA requirements.

Funding & Liquidity

Diversified funding sources and distribution channels

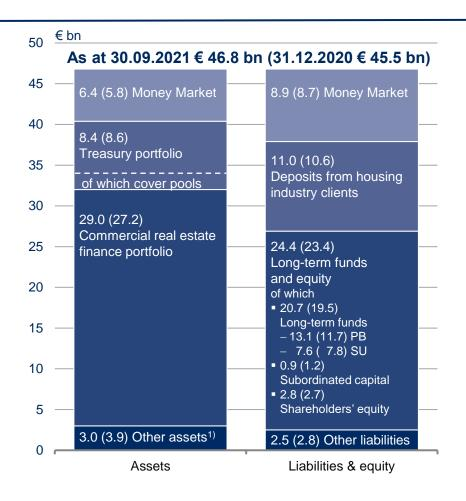


- Sustainable and strong housing industry deposits increased by almost € 1 bn and verified as an important part of well diversified funding mix
- Larger CREF loan book to result in a higher number of public benchmark transactions
- Successful new issuance transactions of € 3.5 bn in 2021 incl.:
 - Two € 500 mn Pfandbrief Benchmarks
 - \$ 750 mn Pfandbrief Benchmark
 - Inaugural SONIA linked £ 500 mn Pfandbrief
 - € 250 mn increase of outstanding Senior preferred Bond (Nov/2027) to new notional amount of € 750 mn
- Participation in ECB's TLTRO (€ +1 bn) increased to a total of € 5.3 bn in Q1/21
- Liquidity ratios significantly over fulfilled:
 - NSFR > 100%
 - □ LCR >> 100%



B/S structure according to IFRS

Well balanced

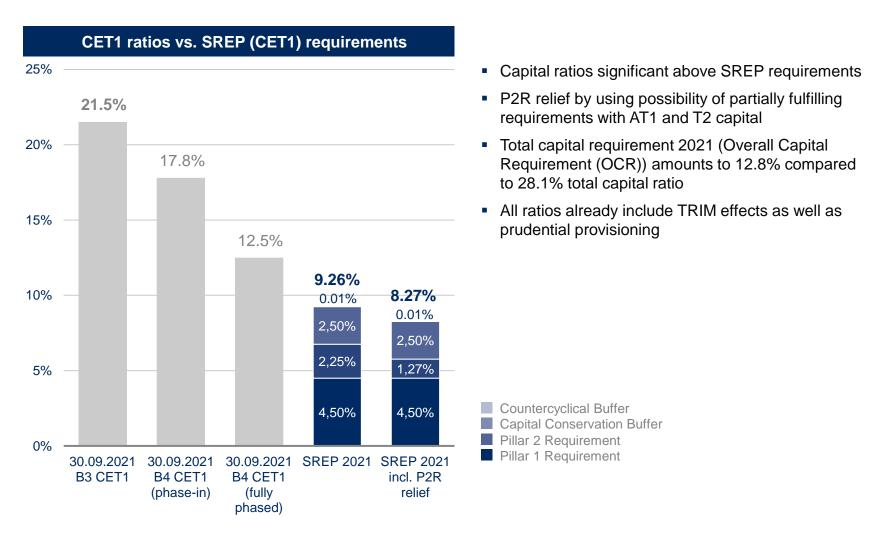


¹⁾ Other assets includes € 0.3 bn private client portfolio and WIB's € 0.3 bn public sector loans



SREP (CET 1) requirements

Demonstrating conservative and sustainable business model

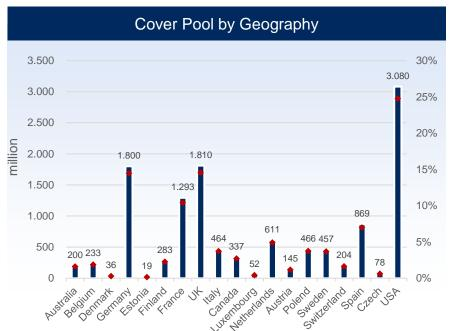





Mortgage Cover Pool

Well diversified regarding Geography and Property Type

- Cover pool of € 13.1 bn including € 0.7 bn substitute assets diversified over 19 countries
- High quality of assets: first-class mortgage loans (mortgage-lending-value 55.8%)
- Mortgage-lending-value with high discount from market-value
- Ø LTV of the mortgage cover pool 33.0%
- Moody's has calculated a 'Aaa' supporting over-collateralisation ratio of 18.0% on a PV basis
- Over-collateralisation on a PV basis as of 30.09.2021: 21.5%
- High diversification within property types







Funding

Favourable market environment used for strong funding activities

Capital markets refinancing activities in 2021

Q1 2021



0.010% EUR 500.000.000 Hypothekenpfandbrief

7 Years Maturity 01.02.2028 ISIN: DE000AAR0280

Lead Manager BNPP. Commerzbank, LBBW. SocGen, UniCredit

January 2021



Hypothekenpfandbrief

4 Years Maturity 14.02.2025 ISIN: XS2297684842

Lead Manager Citigroup, Deutsche Bank, HSBC, LBBW, NatWest

February 2021



0.250%

2021

24 2021

TAP EUR 200mn to 500mn Senior Preferred

> 7 Years Maturity 13.11.2027 ISIN: DE000A289LU4

Lead Manager Commerzbank, DekaBank, DZ Bank, GS, HSBC

February 2021

Aareal Bank Group

SONIA +31bps GBP 500.000.000 Hypothekenpfandbrief

4 Years Maturity 29.04.2025 ISIN: XS2337339977

Lead Manager Deutsche Bank, HSBC, NatWest, Nomura

April 2021

Aareal Bank Group 0.250%

Aareal Bank Group

0.05% EUR 500.000.000 Senior Preferred

5 Years Maturity 02.09.2026 ISIN: DE000AAR0296

Lead Manager BNPP. Citi. Commerzbank. DekaBank, DZ Bank

September 2021

Agreal Bank Group

0.010% EUR 500.000.000 Hypothekenpfandbrief

7 Years Maturity 15.09.2028 ISIN: DE000AAR0306

Lead Manager BavernLB. Commerzbank. Helaba, Natixis, UniCredit

September 2021

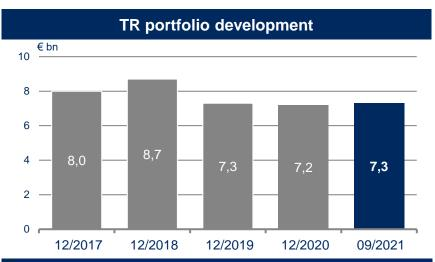
TAP EUR 250mn to 750mn Senior Preferred 7 Years Maturity 13.11.2027 ISIN: DE000A289LU4 Lead Manager Commerzbank, DekaBank, GS, HSBC July 2021



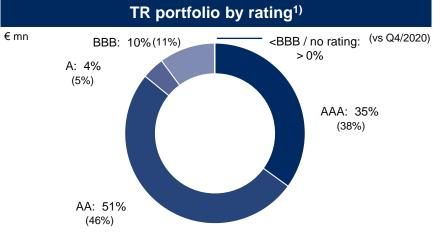
Q3 2021

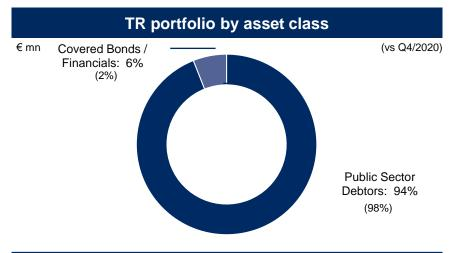
Treasury portfolio

€ 7.3 bn of high quality and highly liquid assets



- Portfolio further diversified with additional investments in new agencies and Covered Bonds
- Investments in Covered Bonds supporting spread improvement





As at 30.06.2021 – all figures are nominal amounts

1) Composite Rating



Fostering Real Estate's ESG transition – Green Bonds



Real Estate is transitioning to a more sustainable, digitized and connected future

We are fostering this transition

ESG* is (and has always been) fundamental to our business

- As a medium- to long-term lender, the lasting value of our properties is in our own interest.
- We are selective and do not finance controversial industry sites / projects.
- Environmental quality is a major consideration in business origination; quality deficiencies
 (asbestos, contaminated soils, lacking energy efficiency, etc.) are reflected negatively and may –
 depending on the extent and relevance to the overall evaluation have an impact on the
 structuring of the loan (for example, we may impose loan covenants) or reject the transaction.

Integration of ESG in decision making initiated group-wide

- Beginning in 2011, scrutiny of our own, corporate ESG compliance was introduced.
- Since 2017, the focus has been on our core business and on developing our sustainability performance.
- In September 2020 our ESG@Aareal project was initiated. This project fosters "ESG Integration" throughout the Group and will incorporate ESG even more strongly into our business and decision-making processes.

Strategic sustainability management based on five criteria

- We make a measurable contribution to sustainability transformation. [AMBITION]
- We remain investable on the asset and liability side. [INVEST]
- We retain existing customers and attract new ones. [CLIENT]
- We manage relevant ESG risks. [RISK]
- We comply with regulatory requirements. [REGULATION]

We have impact!

- With every financing of a green building / energy upgrade we contribute to the transition to a low carbon economy.
- With every smart digital solution as well as innovative ecosystems connecting multiple parties and equipment, we enable our customers to improve their sustainability performance.



We are on a journey


Further integration of ESG in decision making

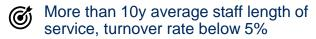
We have done our homework at a Corporate Level

- Integrity, reliability, predictability
- Tone from the Top, reporting line from GSO* to CEO
- Acting to recruit and retain talented staff
- Compliance management
- High quality ESG disclosure
- Monitoring of resource use / environmental footprint









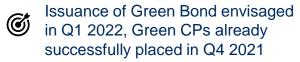












- New offerings saving time, costs and resources (CalCon, Predima, Neela etc.)
- Information security a top priority

ESG Integration in core business under way

- ESG factors core to property valuations
- Transparency reg. financed CO₂-emissions
- ESG aligned expansion of financing business and optimization of funding mix
- Digital solutions addressing societal issues
- Covid 19 Support: Solutions for clients, Flexibility for employees



Consistently positive rating results

Rewarding Aareal's ESG performance

MSCI 🌐	CCC	В	ВВ	ВВ	В	Α		AA areal—	AAA						
since 2015		 With continuous AA status in ESG Rating, Aareal is in the top third of 191 Banks in MSCI ACWI Index Outstanding Score in Governance (7.0 of 10) compared to industry average (4.8) 													
SS-oekom▶	D-	D D+	C-	C C+	B-	В	B+	A -	Α	A+					
since 2012	Prime threshold Prime Status confirms ESG performance above sector-specific Prime threshold, which means Aareal fulfils ambitious absolute performance requirements Range of 130 rated companies in the Mortgage & Public Sector Finance sector between D- and B														
sustainalytics as of 11/2021	and stro	s at low risk of e	nt of material E	MEDIUM (aterial financial SG issues (low I Rank 177 of 104	impacts fron	five out of	tors, due to f six mater	o its mediu	sues)	ure					
vigeo _{eiris}	_ Improve	ement Medium	25	50	reαl	Daliks, 13	75	Tillits and	wortgag	100					
as of 04/2021		 Rank 20 of 97 in Sector Retail & Specialized Banks Aareal with significant above average results in Environment 48 [Ø40], Social 48 [Ø41] and Governance 57 [Ø43] 													
CDP	D-	D	C-	C ——Agreal-	B-		В	Α	-	Α					
0040	Awaren	ess Level (C) in	CDP's Climate	e Change surve	y measuring	companie	es' approac	ch to clima	ite chang	e from					

strategy to action and carbon reduction performance

Aareal

since 2019

ESG in our daily business

Putting sustainability at the core of our decisions

ESG in our lending business

- Aareal Bank "Green Finance Framework Lending" put into place
 - Aareal Bank's Green Finance Framework Lending confirmed through a Second Party Opinion (SPO) by Sustainalytics
 - Ambition to incorporate an ESG assessment into our day-to-day lending activities
 - Explicit customer demand in Aareal Bank's green lending approach internationally identified and interest is high for the new product
 - First green lending within the new framework provided by end of 2nd quarter 2021

ESG in our financing activity

- Aareal Bank "Green Finance Framework –
 Liabilities" to form basis for inaugural Green Bond
 - In addition to the lending framework, Aareal Bank has implemented an accompanying liability-side/use-ofproceeds framework that allows issuance of green financing instruments (GFF - Liabilities)
 - The Green Finance Framework Liabilities is intended to not only reflect our sustainable lending activities but also our strategic approach towards sustainability
 - Bond issuances under this framework invite open discussion and engagement with investors on the progress we have made and on the path forward

Continue to enlarge climate transparency in the portfolio



- Portfolio transparency and data accumulation significantly improved in 2021 and improvement of transparency for both the existing, and the new lending to be continued
- Aareal Bank involved in international initiatives to calculate financed emissions (PCAF)
- Additional disclosure will be made available following the issuance of a green financing instrument as Aareal Bank intends to issue an allocation and impact report in connection to outstanding green financing instruments



Aareal Bank's Green Finance Framework – Liabilities

Leading the way in financing Commercial Real Estate

Use of Proceeds

- Green Buildings and Energy efficiency upgrades to our financed building stock form our Green Eligible Assets
- Criteria are based on ICMA Green Bond principles, EU Taxonomy, established market practices and internal expertise

Management of Proceeds

- Proceeds will be managed on a portfolio or, if appropriate, a sub-portfolio basis (e.g. in case of Green Pfandbriefe)
- Internal processes have been implemented to prudently mark and observe assets that are labeled "Green Eligible"

Process for Evaluation and Selection

- Multi-step process that draws on distinct know-how of different teams in the organization
- Green Finance Committee
 established that has oversight
 over the Green Asset Pool
 and the framework

Reporting

- Aareal Bank will publish a
 Green Financing Report that
 covers allocation and impact*
 of the proceeds
- Green Financing Report will be made available annually on Aareal Bank's Investor relation website as long as instruments are outstanding



For GFF-L please click here



"Based on the above, Sustainalytics is confident that Aareal is well-positioned to finance green loans and issue green bonds

and that the Aareal Bank Green Finance Framework - Liabilities is robust, transparent, and in alignment with the four core components of the Green Bond Principles 2021 and Green Loan Principles 2021."

For SPO please click here



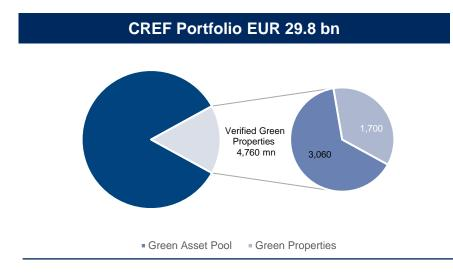
Green Finance Framework – Liabilities: Eligible Green Assets

Building on our modern portfolio and extensive know-how

Eligibility category		Eligibility criteria (alternatives)							
	1. Classification as EU taxonomy compliant	2. Green building certification (type: "level")	3. Energy efficiency of the property						
Green Buildings	Buildings meet the EU Taxonomy criteria according to the EU Commission Delegated Regulation, Chapter 7.7 "Acquisition and ownership of existing buildings"	 BREEAM: "Outstanding", "Excellent" and "Very Good" LEED: "Platinum" and "Gold" DGNB: "Platinum" and "Gold" Green Star: "6 Stars" and "5 Stars" NABERS: "6 Stars", "5 Stars" and "4 Stars" HQE: "Exceptional" and "Excellent" 	The property meets the national requirements for a nearly zero-energy building (nZEB) valid at the time of the financing commitment and / or The property falls below the maximum energy reference values 75 kWh/m² p.a. Residential 140 kWh/m² p.a. Office, Hotel, Retail 65 kWh/m² p.a. Logistics						
Energy efficiency upgrades	1. Classification as EU taxonomy compliant To qualify, energy-efficient modernisation/renovation measures need to meet the EU Taxonomy criteria according to the EU Commission Delegated Regulation, Chapter 7.2 "Renovation of existing buildings".	Completion of the measure brings the property up to the green building standard defined above.	3.Siginificant energy efficiency improvement Completion of the measure results in an energy efficiency improvement of at least 30%.						




CREF Portfolio of approx. EUR 29.8 bn* (as of 12/2021)



- CREF portfolio consisting of EUR 29.8 bn per 12/2021 with EUR 4,760 mn verified Green Properties, which fulfil at least one of the three eligibility criteria's for Green Buildings in Aareal Banks Green Finance Framework.
- Aareal Bank splits the "Verified Green Properties" into two categories:
 - Green Asset Pool: Activated eligible loans (incl. Green Loans) which are dedicated for investment of Green Bond proceeds.
 - Green Properties: Non / not yet-eligible loans for different reasons (not activated).







^{*}all data used relates to exposure to properties

Case Studies: Green Objects in Aareal's Green Asset Pool

Aareal Bank Green Loan: HIE Macquarie Park Sydney

Asset Exposure	~ € 25.5 mn
Green Certification	NABERS – 5 Stars
Country	Australia
Building Year	2016
Commercial use	Hotel



Valbo Köpcentrum, Gävle

Asset Exposure	~ € 42.9 mn
Green Certification	BREEAM – Very good
Country	Sweden
Building Year	1968 / modernization: 2012
Commercial use	Shopping






Case Studies: Green Objects in Aareal's Green Asset Pool

Aareal Bank Green Loan: London "Piccadilly Place 3 & 4"

Asset Exposure	Client requests no disclosure of loan exposure.
Green Certification	BREEAM - Very Good
Country	Great Britain
Building Year	2008 / modernization: 2018
Commercial use	Office







Deep dive into additional key elements of Aareal Bank's Green Finance Framework - Liabilities

Management of Proceeds

- Proceeds of any green financing instruments will be managed on a portfolio or sub-portfolio basis (if applicable)
- In case of a Green Pfandbrief (green covered bond), Aareal Bank will set up a sub-portfolio for eligible mortgages
- The specific net proceeds will be placed in the general funding accounts and earmarked for allocation, without any legal segregation
- Aareal Bank strives to reach full allocation of proceeds within 24 months from the date of issuance
- Internal functions in the IT system have been established that allow seamless marking and monitoring of Green Eligible Assets in the core banking system
- Assets will be automatically reviewed daily overnight to test their ongoing compliance with eligibility criteria. If such criteria vanishes, the asset will be automatically marked as not eligible for being refinanced by Green Bond proceeds.
- In case a shortfall of Green Assets should occur an escalation process has been developed – as immediate action, Aareal Bank's treasury team will direct the respective amount to its liquidity portfolio

Reporting

- Aareal Bank will publish a Green Financing Report for as long as there are any Green Financing Instruments outstanding
- The report will be split in (i) Allocation Report and (ii) Impact Report and may report on the following metrics:

Allocation Report

- Total amount of outstanding Green Financing Instruments and the share of proceeds used for financing vs. re-financing purposes
- The size of the Eligible Asset Portfolio as well as a split by Eligible Asset Categories
- Any shortfall or amount of assets unallocated
- Amount of Covered Bonds outstanding and size of respective part within the Eligible Asset Portfolio

Impact Report*

- Certification standard (type of certification scheme, certification level and m² Gross Building Area / Gross Floor Area)
- Annual emissions avoided (in kgCO2e/ m² of Gross Building Area / Gross Floor Area p.a)



Outlook 2021



Outlook 2021

Operating profit target confirmed

	METRIC	2020	OUTLOOK 2021 ¹⁾
Group	 Net interest income Net commission income LLP Admin expenses 	€ 512 mn € 234 mn € 344 mn € 469 mn	€ 550 - 580 mn € 250 - 270 mn € 125 - 200 mn € 520 - 540 mn
	Operating profitEarnings per share (EPS)	€ -75 mn € -1.50	€ 100 - 175 mn € ~0.40 - ~1.20 ²⁾

	Aareal Next I	_evel	METRIC	2020	OUTLOOK 2021 ¹⁾				
ents	"Activate"	Structured Property Financing	REF PortfolioNew business	€ 27.8 bn € 7.2 bn	€ ~29 bn³) € 7 bn - € 8 bn	€ ~30 bn³)			
Segments	"Elevate"	Banking & Digital Solutions	Deposit volumeNCI	€ 11.0 bn € 26 mn	€~11 bn €~28 mn	€ ~12 bn			
	"Accelerate"	Aareon	RevenuesAdj. EBITDA	€ 258 mn € 62 mn	€ 276 - 280 mn € 63 mn - € 65 mn	€ 270 - 274 mn			

¹⁾ Based on "Swoosh" scenario. In the current environment, this forecast is subject to significant uncertainty, especially with regard to the assumed duration and intensity of the crisis, the pace of recovery and the associated effects on our clients, as well as prevailing unclear regulatory and accounting provisions, and the possibility that individual loan defaults cannot be reliably predicted.



²⁾ EPS calculation based on expected FY-tax ratio between 50% and 60%

³⁾ Subject to FX development

Key Takeaways



Key takeaways

Positive development continued in the third quarter



- Operating profit increased to € 50 mn in Q3
- Strong net interest income development based on profitable and risk conscious portfolio growth reflecting successful execution of our strategy "Aareal Next Level"
- Loan loss provisions significantly below last year, but Covid-19 related slightly above normalised level

Growth initiatives paying off



- SPF: By end of Q3 REF-portfolio already increased above original YE-target Strong new business focusing on healthy risk-return profile with attractive margins and good LtVs
- BDS: Net commission income further increased, deposits at high level
- Aareon: Successful M&A activities supporting further growth

Outlook: Operating profit target 2021 confirmed



- Swoosh-scenario intact, depending on the duration of the pandemic and the pace of recovery
- FY-operating profit target confirmed
- FY-loan loss provision remains in guided range due to remaining uncertainties caused by the pandemic
- Course set for further controlled growth in the future



Group results Q3 / 9M 2021

Aareal

Results Q3 2021

	01.07 30.09.2021 € mn	01.07 30.09.2020 € mn	Change
Profit and loss account	€IIIII	emin	
Net interest income	155	128	21%
Loss allowance	39	61	-36%
Net commission income	56	57	-2%
Net derecognition gain or loss	7	3	133%
Net gain or loss from financial instruments (fvpl)	-3	-4	-25%
Net gain or loss on hedge accounting	-2	2	-200%
Net gain or loss from investments accounted for using the equity method	0	0	0%
Administrative expenses	125	114	10%
Net other operating income / expenses	1	0	
Operating Profit	50	11	355%
Income taxes	27	10	170%
Consolidated net income	23	1	2200%
Consolidated net income attributable to non-controlling interests	0	1	-100%
Consolidated net income attributable to shareholders of Aareal Bank AG	23	0	
Earnings per share (EpS)			
Consolidated net income attributable to shareholders of Aareal Bank AG ¹⁾	23	0	
of which: allocated to ordinary shareholders	20	-4	-600%
of which: allocated to AT1 investors	3	4	-25%
Earnings per ordinary share (in €) ²⁾	0.33	-0.05	-760%
Earnings per ordinary AT1 unit (in €) ³⁾	0.03	0.04	-25%

³⁾ Earnings per AT1 unit (based on 100,000,000 AT1 units with a notional amount of 3 € each) are determined by dividing the earnings allocated to AT1 investors by the weighted average of AT1 units outstanding during the financial year. Earnings per AT1 unit (basic) correspond to (diluted) earnings per AT1 unit.



¹⁾ The allocation of earnings is based on the assumption that net interest payable on the AT1 bond is recognised on an accrual basis.

²⁾ Earnings per ordinary share are determined by dividing the earnings allocated to ordinary shareholders of Aareal Bank AG by the weighted average of ordinary shares outstanding during the financial year (59,857,221 shares). Basic earnings per ordinary share correspond to diluted earnings per ordinary share.

Results Q3 2021 by segments

	Struc Prop Finar		Bank Dig Solu	ital	Aar	eon	Consoli Recond	idation/ ciliation	Aareal Gro	
	01.07 30.09. 2021	01.07 30.09. 2020	01.07 30.09. 2021	01.07 30.09. 2020	01.07 30.09. 2021	01.07 30.09. 2020	01.07 30.09. 2021	01.07 30.09. 2020	01.07 30.09. 2021	
€mn										
Net interest income	146	119	11	9	-2	0	0	0	155	128
Loss allowance	39	61			0	0			39	61
Net commission income	2	1	7	6	50	53	-3	-3	56	57
Net derecognition gain or loss	7	3							7	3
Net gain or loss from financial instruments (fvpl)	-3	-4				0			-3	-4
Net gain or loss on hedge accounting	-2	2							-2	2
Net gain or loss from investments accounted for using the equity method					0	0			0	0
Administrative expenses	59	56	17	15	52	46	-3	-3	125	114
Net other operating income / expenses	-1	0	0	0	2	0	0	0	1	0
Operating profit	51	4	1	0	-2	7	0	0	50	11
Income taxes	28	9	0	-1	-1	2			27	10
Consolidated net income	23	-5	1	1	-1	5	0	0	23	1
Allocation of results										
Cons. net income attributable to non-controlling interests	0	0	0	0	0	1			0	1
Cons. net income attributable to shareholders of Aareal Bank AG	23	-5	1	1	-1	4	0	0	23	0



Results 9M 2021

	01.01 30.09.2021 € mn	01.01 30.09.2020 € mn	Change
Profit and loss account	e IIIII	CIIIII	
Net interest income	435	373	17%
Loss allowance	79	167	-53%
Net commission income	174	168	4%
Net derecognition gain or loss	15	19	-21%
Net gain or loss from financial instruments (fvpl)	-7	-11	-36%
Net gain or loss on hedge accounting	-4	4	-200%
Net gain or loss from investments accounted for using the equity method	-1	0	
Administrative expenses	393	352	12%
Net other operating income / expenses	-17	-10	70%
Operating Profit	123	24	413%
Income taxes	67	7	857%
Consolidated net income	56	17	229%
Consolidated net income attributable to non-controlling interests	2	2	0%
Consolidated net income attributable to shareholders of Aareal Bank AG	54	15	260%
Earnings per share (EpS)			
Consolidated net income attributable to shareholders of Aareal Bank AG ¹⁾	54	15	260%
of which: allocated to ordinary shareholders	44	3	
of which: allocated to AT1 investors	10	12	-17%
Earnings per ordinary share (in €) ²⁾	0.73	0.06	
Earnings per ordinary AT1 unit (in €) ³⁾	0.10	0.12	-17%

³⁾ Earnings per AT1 unit (based on 100,000,000 AT1 units with a notional amount of 3 € each) are determined by dividing the earnings allocated to AT1 investors by the weighted average of AT1 units outstanding during the financial year. Earnings per AT1 unit (basic) correspond to (diluted) earnings per AT1 unit.



¹⁾ The allocation of earnings is based on the assumption that net interest payable on the AT1 bond is recognised on an accrual basis.

²⁾ Earnings per ordinary share are determined by dividing the earnings allocated to ordinary shareholders of Aareal Bank AG by the weighted average of ordinary shares outstanding during the financial year (59,857,221 shares). Basic earnings per ordinary share correspond to diluted earnings per ordinary share.

Results 9M 2021 by segments

		tured perty noing	Bank Dig Solu	ital	Aar	eon		idation/ ciliation	Aarea Gro	l Bank oup
	01.01 30.09. 2021	01.01 30.09. 2020								
€mn										
Net interest income	406	345	33	29	-4	-1	0	0	435	373
Loss allowance	79	167			0	0			79	167
Net commission income	6	4	20	18	157	155	-9	-9	15	168
Net derecognition gain or loss	15	19							15	19
Net gain or loss from financial instruments (fvpl)	-7	-11		0		0			-7	-11
Net gain or loss on hedge accounting	-4	4							-4	4
Net gain or loss from investments accounted for using the equity method			-1		0	0			-1	0
Administrative expenses	193	173	53	50	156	138	-9	-9	393	352
Net other operating income / expenses	-21	-11	0	0	4	1	0	0	-17	-10
Operating profit	123	10	-1	-3	1	17	0	0	123	24
Income taxes	68	4	-1	-2	0	5			67	7
Consolidated net income	55	6	0	-1	1	12	0	0	56	17
Allocation of results										
Cons. net income attributable to non-controlling interests	0	0	0	0	2	2			2	2
Cons. net income attributable to shareholders of Aareal Bank AG	55	6	0	-1	-1	10	0	0	54	15



Results – quarter by quarter

	St	ructui Fir	red Pı nancir		ty		Bankir So	ng & C lution	_		Aareon				Consolidation / Reconciliation						Aareal Bank Group				
	Q3	Q2	Q1	Q4	Q3	Q3	Q2	Q1	Q4	Q3	Q3	Q2	Q1	Q4	Q3	Q3	Q2	Q1	Q4	Q3	Q3	Q2	Q1	Q4	Q3
		2021		20	20		2021		20	20		2021		202	20		2021		202	20		2021		20	20
€mn																									
Net interest income	146	133	127	129	119	11	11	11	10	9	-2	-2	0	0	0	0	0	0	0	0	155	142	138	139	128
Loss allow ance	39	33	7	177	61				0		0	0		0	0						39	33	7	177	61
Net commission income	2	2	2	4	1	7	6	7	8	6	50	54	53	58	53	-3	-3	-3	-4	-3	56	59	59	66	57
Net derecognition gain or loss	7	8	0	9	3																7	8	0	9	3
Net gain / loss from fin. instruments (fvpl)	-3	-3	-1	-21	-4									0	0						-3	-3	-1	-21	-4
Net gain or loss on hedge accounting	-2	1	-3	2	2																-2	1	-3	2	2
Net gain / loss from investments acc. for using the equity method				2			-1				0	0	0	-1	0						0	-1	0	1	0
Administrative expenses	59	50	84	54	56	17	17	19	18	15	52	54	50	50	46	-3	-3	-3	-5	-3	125	118	150	117	114
Net other operating income / expenses	-1	-15	-5	-3	0	0	0	0	0	0	2	1	1	3	0	0	0	0	-1	0	1	-14	-4	-1	0
Operating profit	51	43	29	-109	4	1	-1	-1	0	0	-2	-1	4	10	7	0	0	0	0	0	50	41	32	-99	11
Income taxes	28	30	10	-18	9	0	-1	0	1	-1	-1	0	1	4	2						27	29	11	-13	10
Consolidated net income	23	13	19	-91	-5	1	-1	-1	-1	1	-1	-1	3	6	5	0	0	0	0	0	23	12	21	-86	1
Cons. net income attributable to non-controlling interests	0	0	0	0	0	0	0	0	0	0	0	1	1	3	1						0	1	1	3	1
Cons. net income attributable to ARL shareholders	23	13	19	-91	-5	1	0	-1	-1	1	-1	-2	2	3	4	0	0	0	0	0	23	11	20	-89	0

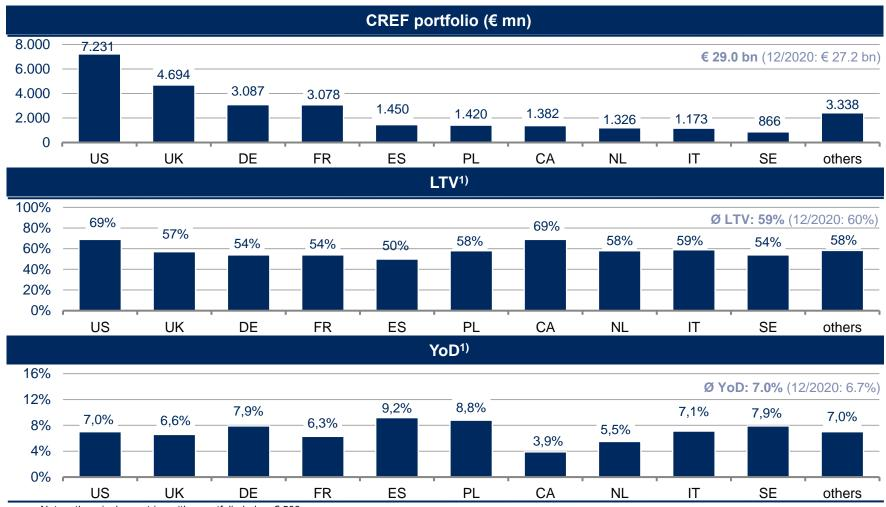


Asset quality

Aareal

CREF portfolio by country

€ 29.0 bn highly diversified

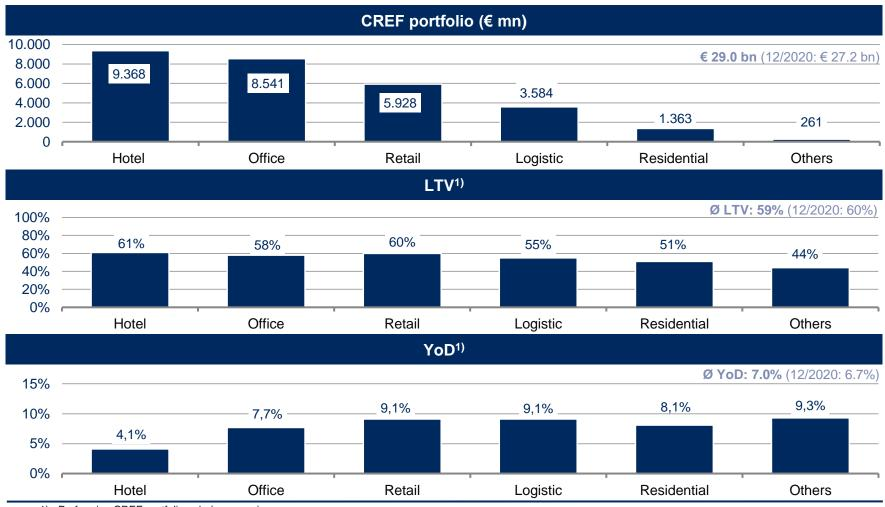


Note: others incl. countries with a portfolio below € 500 mn 1) Performing CREF-portfolio only (exposure)



CREF portfolio by property types

€ 29.0 bn highly diversified

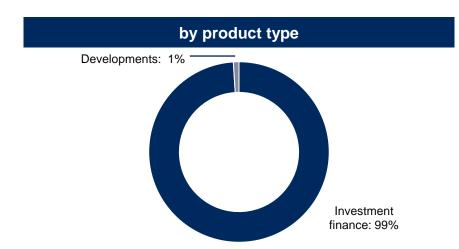


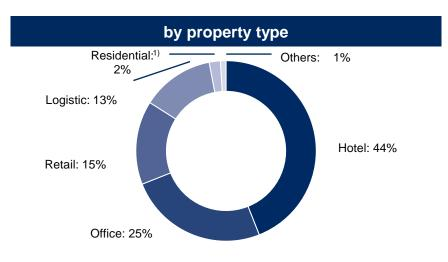
¹⁾ Performing CREF-portfolio only (exposure)

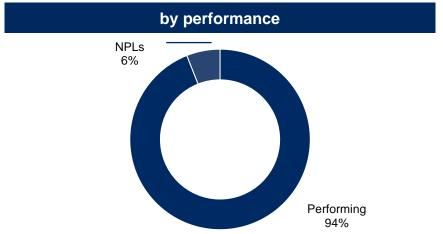


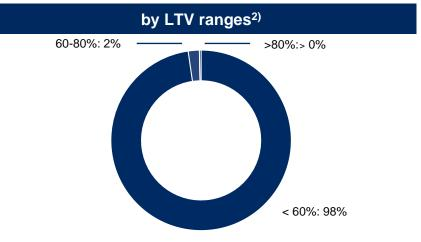
Western Europe (ex Germany) CREF portfolio

Total volume outstanding as at 30.09.2021: € 10.4 bn









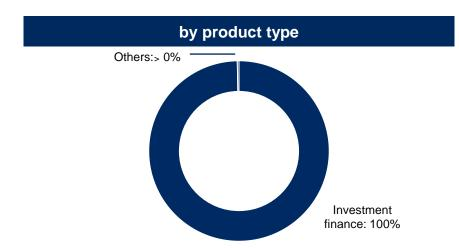


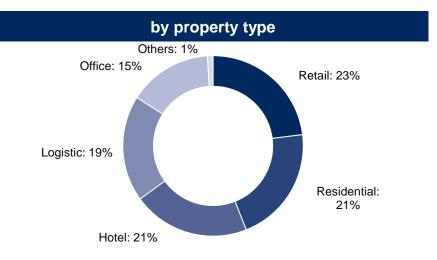
¹⁾ Incl. Student housing (UK & Australia only)

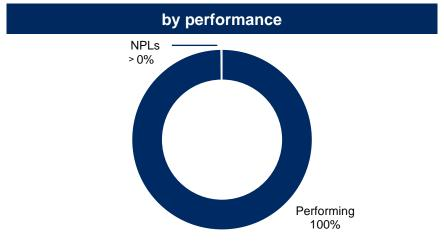
²⁾ Performing CREF-portfolio only (exposure)

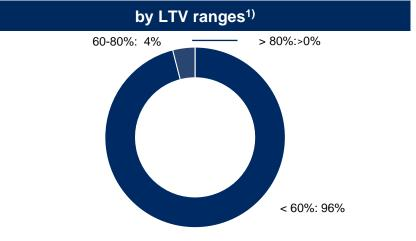
German CREF portfolio

Total volume outstanding as at 30.09.2021: € 3.1 bn







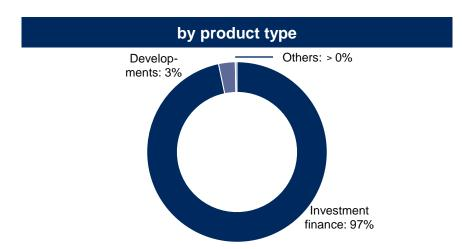


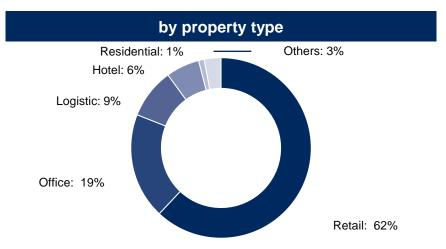


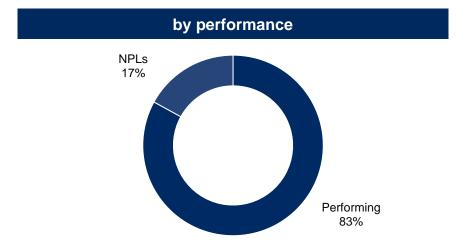
¹⁾ Performing CREF-portfolio only (exposure)

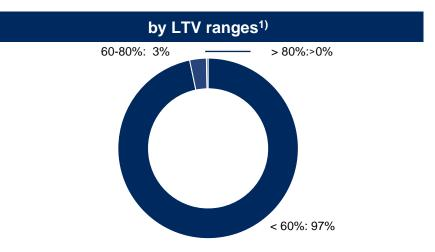
Southern Europe CREF portfolio

Total volume outstanding as at 30.09.2021: € 2.6 bn







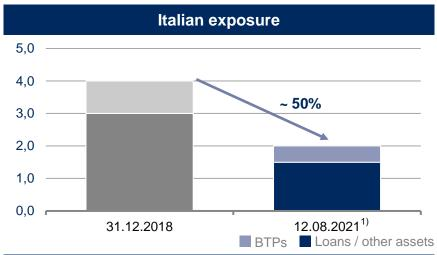


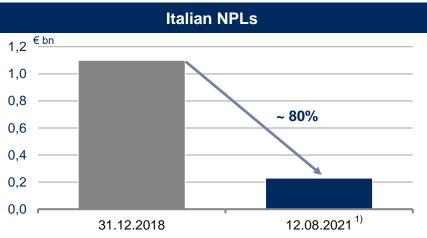


¹⁾ Performing CREF-portfolio only (exposure)



Accelerated Italian De-Risking initiative successfully concluded





- De-Risking initiative started in 2019 which in itself led to a significant reduction of the Italian legacy exposure by € 1.6 bn
 - NPLs reduction of € 730 mn²) or ~65%
 - Performing loans with LtV > 90% reduced by € 350 mn
 - BTPs³⁾ reduced by € 530 mn
- Significant net capital release resulting from de-risking initiative exceeding P&L burden
 - Net capital release eco. ICAAP: € ~150 mn
 - Net capital release reg. Capital (B3⁴⁾): € ~140 mn
 - Net capital release reg. Capital (B4⁵⁾): € ~110 mn



¹⁾ Figures as of 30/06/21 less two NPLs derecognised in 08/21

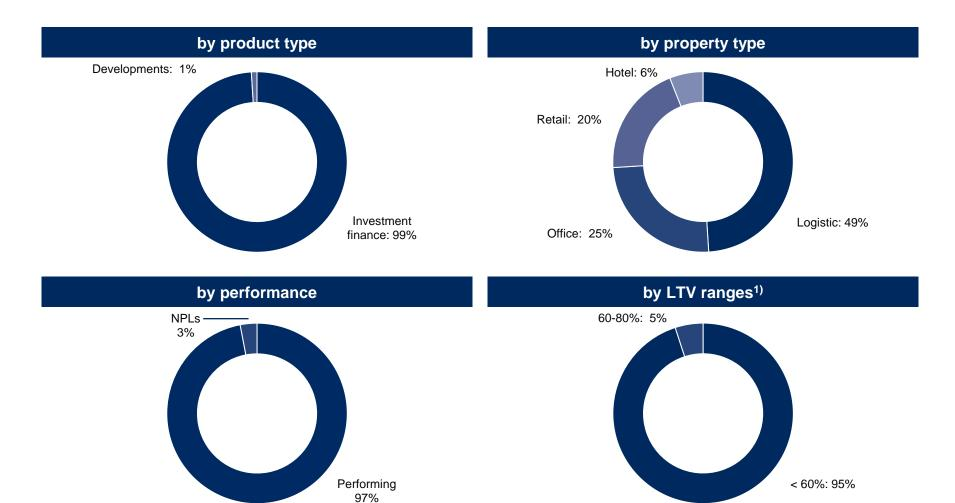
²⁾ Foreclosed Italian assets taken on own book for future development of € 137 mn not included

³⁾ BTP = Buono del Tesoro Poliennali

⁴⁾ Based on B3 CET1-ratio of 18.8%5) Based on B4 CET1-ratio (phase-in) of 17.3%

Eastern Europe CREF portfolio

Total volume outstanding as at 30.09.2021: € 1.9 bn

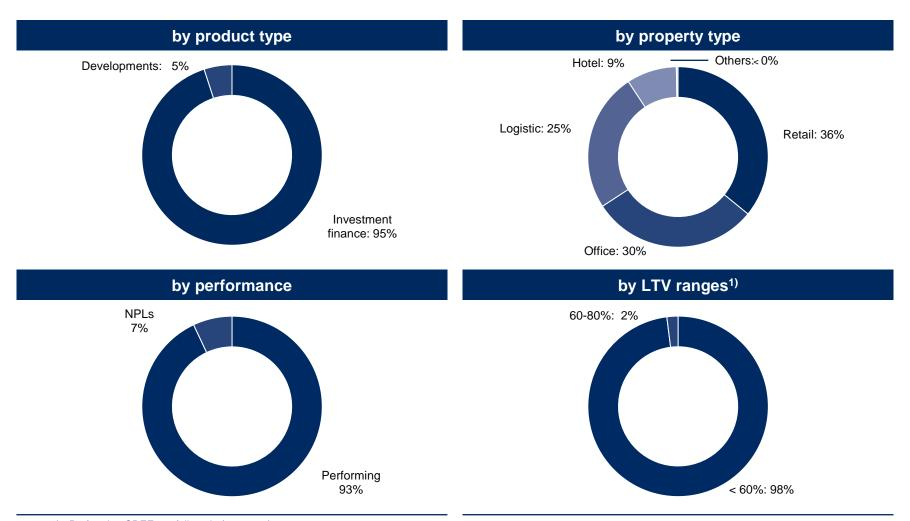


¹⁾ Performing CREF-portfolio only (exposure)



Northern Europe CREF portfolio

Total volume outstanding as at 30.09.2021: € 1.4 bn

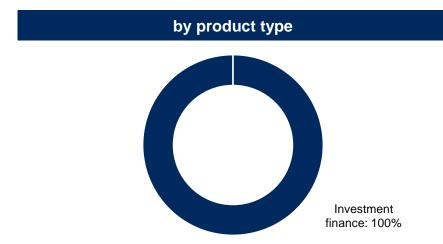


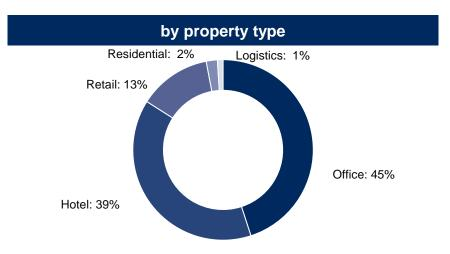
¹⁾ Performing CREF-portfolio only (exposure)

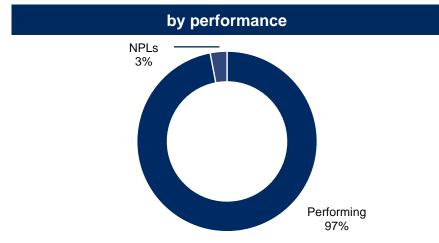


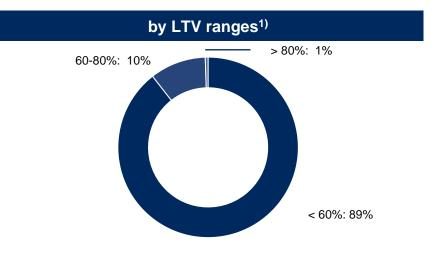
North America CREF portfolio

Total volume outstanding as at 30.09.2021: € 8.6 bn







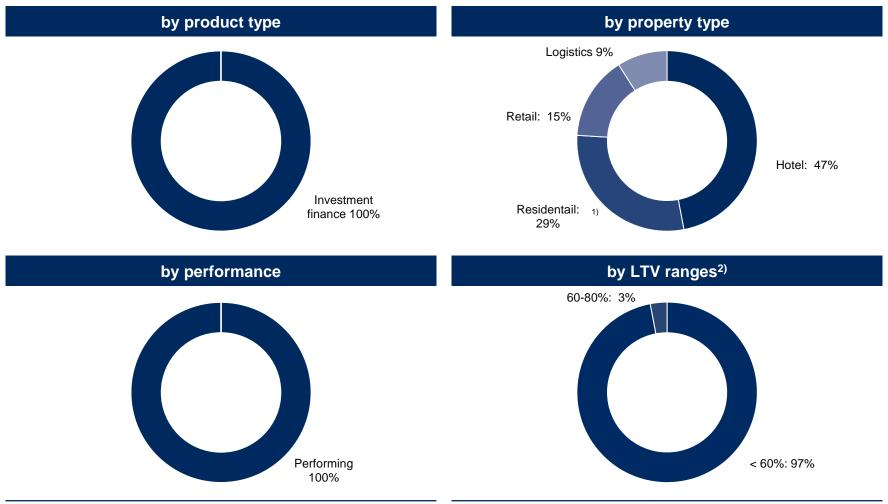




¹⁾ Performing CREF-portfolio only (exposure)

Asia / Pacific CREF portfolio

Total volume outstanding as at 30.09.2021: € 1.0 bn



¹⁾ Incl. Student housing (UK & Australia only)



²⁾ Performing CREF-portfolio only (exposure)

Segment: Aareon

Aareal

Segment: Aareon

P&L and other KPIs

P&L Aareon segment - Industry format¹) € mn	Q3'20	9M'20	Q3'21	9M'21	∆ Q3 '21/'20	∆ 9M '21/'20
Sales revenue Thereof ERP Thereof Digital	63 49 14	188 144 44	62 46 16	195 145 49	-2% -6% 13%	3% 1% 12%
Costs ²⁾ • Thereof material	-50 -10	-150 -34	-54 -12	-169 -38	8% 16%	11% 12%
EBITDA	13	36	8	25	-40%	-31%
Adjustments ²⁾	-2	-4	-5	-16	>100%	>100%
Adj. EBITDA	15	41	13	42	-12%	2%
EBITDA	13	36	8	25	-40%	-31%
D&A / Financial result	-6	-20	-9	-24	42%	24%
EBT / Operating profit	6	17	-2	1	<-100%	-94%

R&D, RPU and operating cashflow	
Revenue per unit (RPU) – LTM (€)	22
R&D spend as % of software revenue – YTD	23%
YTD Operating Cash Flow (€ mn)	13

- RPU (last 12 months) at 22 € (H1/21: 24€)
- R&D spend picking up in line with communicated pattern of gradual increase in the short term up to 25%
- VCP- as well as M&A-related investments led to higher costs growth in relation to revenue growth as planned
- Operating Cash Flow at € 13 mn (9M/20: € 34 mn) mainly driven by lower operating result due to higher investments



¹⁾ Calculation refers to unrounded numbers

²⁾ Incl. New product, VCP, Ventures, M&A and one-offs

Aareal Next Level – 360°-review

Appendix

Aareal

Aareal enters into first stage evolution of 'Aareal Next Level'



Operating profit target of € ~300 mn to be achieved already in 2023¹⁾

January 2020

 We introduced our strategy 'Aareal Next Level' with three strategic pillars ACTIVATE!, ELEVATE! and ACCELERATE!

Q4 2020

- Management initiated a 360° review of 'Aareal Next Level' in the context of Covid-19 and its mid term structural implications supported by McKinsey
- Key focus of 360° review: i) create sustainable shareholder value in a new normal after Covid-19 with the aim of earning our CoE mid-term¹⁾ and ii) resume our track record as reliable dividend payer²⁾

Early 2021

- 360° review confirms 'Aareal Next Level' remaining a successful and attractive strategy even in a post Covid-19 environment. Thus, we will enter into first stage evolution of 'Aareal Next Level'
- We identified 1 2 3 4 5 additional levers within the 'Aareal Next Level' strategic framework to significantly improve our successful performance in the future
- We envisage to achieve an operating profit target of € ~300 mn already in 2023³⁾ which translates into a return on equity after taxes of ~8%¹⁾ on Group as well as on Bank level
- Free capital retained for either M&A and/or capital management



^{1) 15%} CET 1 reference ratio (Basel IV, phase-in, revised IRBA) exceeding the market average as a reference; excluding any potential acquisitions; subject to the Covid 19 crisis being fully overcome by then

²⁾ Subject to ECB approval

³⁾ Excluding any potential acquisitions, and subject to the Covid-19 crisis being fully overcome by then Note: All 2020 figures preliminary and unaudited

'Aareal Next Level' strategy confirmed as successful and attractive

Operating profit target of € ~300 mn to be achieved already in 2023¹⁾



Strategy and business model confirmed, being successful in a normalised environment post Covid-19



First evolution of 'Aareal Next Level' enables utilising market opportunities in Covid-19 environment and increase efficiency in organisation, of processes and infrastructure



Operating profit target of € ~300 mn to be achieved already in 2023¹¹ translating into a RoE after taxes of ~8%²¹ on Group and Bank level

7

Transformation, innovation and investment budgets

- Aareal Bank: i) transformation budget of € 10 mn fully financed by related positive one-offs and ii) innovation budget for growth initiatives of on avg. € ~2 mn p.a. (2021 - 2023) to boost NCI in Banking & Digital Solutions³⁾
- Additional investment budget⁴⁾ for Aareon with growth costs in context of VCP implementation (2021: € ~8 mn) leading to a temporary dilution of EBT
- 1) Excluding any potential acquisitions, and subject to the Covid-19 crisis being fully overcome by then
- 2) 15% CET 1 reference ratio (Basel IV, phase-in, revised IRBA) exceeding the market average as a reference; excluding any potential acquisitions; subject to the Covid 19 crisis being fully overcome by then
- 3) Formerly known as Consulting / Services Bank: has been renamed effective from Jan. 2021
- 4) Excluding costs for Aareon M&A and M&A financing Note: All 2020 figures preliminary and unaudited



ACTIVATE! Structured Property Financing

Take advantage of market opportunities, grow book and optimize funding

We continue to leverage on expanded origination, structuring and exit opportunities – "Play the Matrix" i.e. countries, property types and structures

Lever First stage evolution of 'Aareal Next Level'

Targets



Continue to pursue risk-conscious and ESG conform, organic expansion of financing business based on attractive margins to increase our on-balance credit portfolio

REF portfolio: YE 21: € ~29 bn

 As done in Q4, utilizing market opportunities in the Covid-19 environment with attractive risk / return profiles building on our USPs YE 22: € ~30 bn

- Increase our NII, leverage our platform and enhance profitability through RoE accretive business, syndication capability is continuously used to improve structure of new business and profitability / return
- We will continue to further develop our asset light strategy

2

Optimisation of funding mix and capital structure to enhance profitability and return

- Review and fine-tune our liquidity and ALM strategy, but maintain prudent liquidity ratios
- Enhance our funding mix regarding new products e.g. establishing a CP programme and optimize funding costs, by speeding up our cover pool process
- Optimize our regulatory capital structure

Q1 21:

Termination of T2 € 300 mn

YE 22:

Executed ALM / liquidity strategy



ACTIVATE! We continue to strive towards greater ESG-transpared

Preliminary data on climate performance for about 85% of our existing CREF portfolio has been collected – pursuit of further data ongoing



Improvement of ESG-Transparency

- Together with our clients we are striving to achieve maximum transparency relating to the environmental performance of our commercial real estate finance portfolio
- Through an ongoing dialogue with our clients and research in external databases we have been able to gather preliminary data on about 85% of our CREF portfolio
- For approximately 65% of our CREF portfolio we know of robust building certificates (i.e. DGNB, BREEAM, HQE, LEED, NABERS) or energyperformance certificates or both
- We continue our effort in improving the extent, level of detail and quality of our ESG-data together with our clients
- At the same time we are implementing further enhancements to our IT-Systems in order to accommodate documentation of relevant climate-performance data

Our target remains to achieve full transparency relating to climate performance in 2022





ELEVATE! Banking & Digital Solutions¹⁾

Leverage on our deeply embedded customer integration and increase

We continue to leverage and grow our housing and adjacent industries business through elevation and expansion of our product suite with focus on NCI based income and take opportunities in cooperation with customers and other partners

First stage evolution of 'Aareal Next Level' Lever **Targets** Increase our opportunities for a further expansion with a particular focus on Ø 23: Deposit our net commission income in our Digital Solutions business volume of € >11 bn Sharpening our strategic profile and enhance our development capabilities Continue to leverage and grow our housing and adjacent industries business through **Grow NCI with** a CAGR of 13% cross selling with an increasing contribution of our innovation portfolio until 2023 grow NCI with a CAGR of 13% until 2023 On top: Innovation budget for growth initiatives of on average € ~2 mn p.a. between **Ambition to** 2021 and 2023 together with pursuing selected M&A opportunities with the ambition double NCI

We reconfirm the attractiveness of our deposit base in our Banking business which is deeply imbedded in our clients' processes

 Sticky deposit base at attractive terms and costs from group perspective, further upside in a rising rate environment and the opportunity of additional cross selling



until 2025

to double NCI until 2025

¹⁾ Formerly known as Consulting / Services Bank: has been renamed effective from Jan. 2021

ACCELERATE! Aareon

VCP to increase mid-term adj. EBITDA target to € 135 mn, M&A on top

We continue to strengthen Aareon's position as the leading and independent software company for the property industry with a strong value proposition

Lever First stage evolution of 'Aareal Next Level'



VCP, developed with Advent, Aareon and Aareal, to increase mid-term adj. EBITDA target from € >110 mn to € 135 mn and M&A on top

- Accelerate investment in developing new digital products and offerings to add to Aareon's growing portfolio of Digital Solutions
- Go to market excellence and accelerate "new logo" wins
- Leveraging Aareon's core ERP installed base to upsell / cross sell new modules and digital solutions from Aareon's Smart World
- Additional investment budget¹) for Aareon with growth costs in context of VCP implementation (2021: € ~8 mn) leading to a temporary dilution of EBT

Targets

YE 23: VCP with add. positive EBT impact (organic)

YE 25: Increase adj. EBITDA from € >110 mn to € ~135 mn; achieve Rule of 40²)



Implementing Aareon's strategic M&A roadmap

- Execution of strategic M&A roadmap and EBITDA contribution from M&A activities on top
- Initially up to € 250 mn debt funding of M&A roadmap negotiated
- Recent acquisition of SaaS company Arthur being the first evidence of the successful partnership with Advent

EBITDA from M&A on top



¹⁾ Excluding costs for Aareon M&A and M&A financing

²⁾ Rule of 40: Sum of Aareon's annual revenue growth and adj. EBITDA margin will at least reach 40%



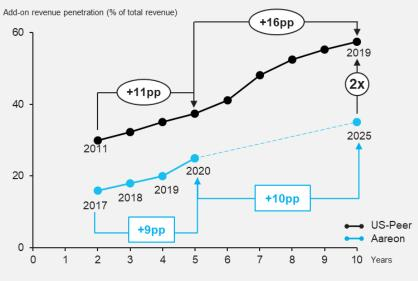
Aareon unmatched growth opportunity

Substantial upside unlocked through a combination of RPU growth and unit expansion

- Highly integrated digital ecosystem Aareon Smart World
- End-to-end product suite and roadmaps, from ERP to Digital Solutions
- Strong pan-European M&A roll-up platform

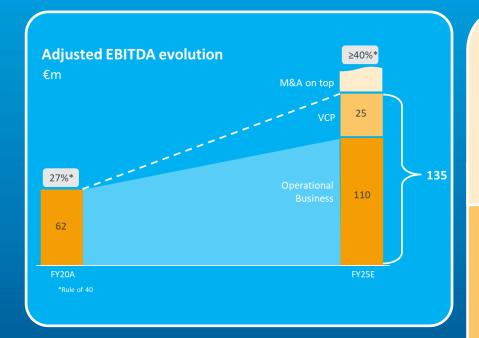


Increase RPU – Following the US Market experience





Aareon elevated to a "Rule of 40 company"



Operational business (as presented at Investor Day)

- ERP 2025: Ambitious continuation of implementation of new ERP product generations
- Offer Digital Solutions, continued investment in developing innovative and competitive digital products
- Employee Engagement Program: Empower people for success

Well structured M&A process

- Highly attractive M&A platform, with opportunity to further scale internationally
- New M&A and PMI teams implemented
- Sharpened & expanded M&A pipeline is systematically pursued – considering mature business & high growth ventures
- Financing structure for M&A has been negotiated (€250m)

Value Creation Program

- Go-To-Market: Improve GTM excellence with focus on targeting new logos and driving up-/cross-sell. Opportunity to extend value based packages to customers while driving digitalisation of industry
- SaaS Acceleration: Drive SaaS to realise higher share of recurring revenues
- Software Implementation Efficiency: Accelerate growth from recurring software through highly efficient software implementations
- Operations Excellence: Leverage potential organisational value creation levers that could support growth
- 36One: Provide a data lake for reporting excellence. Improve back office performance and automation



Aareon further increased strong financial outlo

Despite Covid-19 pandemic KPIs remained rather solid in 2020

	2020A	Former Mid- Term	2025E
Revenue growth	2%	7-9%	10%*
% Recurring revenues of total revenue	67%	-	70%
Revenue per unit (RPU) in €	24	35-40	40
Adj. EBITDA in €m (without M&A)	62	110	135
Rule of 40	27%	-	≥40%
% R&D spend** (of software revenue)	22%	20%	20%
**short-term up to 25%			*CAGR 20/25

⁷⁷⁷ Aareon 84

Organisation: Implementation of group wide efficiency measures

Maintaining strict cost discipline and implement further efficiency measu

Lever First stage evolution of 'Aareal Next Level'

5

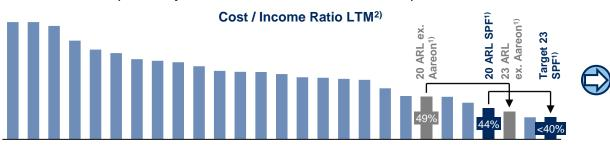
Objective of further efficiency measures in organisation, processes & infrastructure

- IT Next Level: Further reduction of specific internal developments and implementation of standardized applications in our S4 Hana environment will i) further reduce complexity of Aareal's IT platforms and ii) enable cloud-based business and IT operating models. Thus, leading to lower running and change costs
- Efficiency measures optimising marginal costs of portfolio expansion, i.e. automatisation of the credit and adjacent processes as well as reporting procedures
- Campus: i) recalibrate workfloor concepts to address new way of working, ii) optimise self-owned real estate incl. residential development realising a related capital gain of € ~10 mn and iii) create an attractive source of income for our CTA (pensions)
- Implementation of young talent programme already started in 2020; first positive effects already achieved
- Cost reduction through streamlining of management structure: number of members of first management level (Managing Director) to be reduced by 15 percent; Supervisory Board to consider size and composition of Executive Board

Targets

YE 23: SPF CIR of <40%¹⁾

Transformation budget financed by related one off effects



Continued cost discipline, additional efficiency measures and growth at low marginal costs underlines our compared to peers best in class Cost/Income Ratio

1) Excluding bank levy; 2020 ARL ex Aareon incl. bank levy 54% / 2020 ARL SPF incl. bank levy 48%

2) Euro StoxxBanks plus Deutsche Pfandbriefbank as of 15.02.2021, total non-interest expense LTM divided by revenue before loan losses LTM (excluding unusual Items like goodwill impairments, restructuring costs etc.); Source: S&P Capital IQ



'Aareal Next Level': Our KPIs and targets

Operating profit target of € ~300 mn to be achieved already in 2023¹⁾

	2020	On track to achieve 'Aareal Next Level'	Our KPIs and targets			
	2020	objectives (February 2020)	2023	2025		
<u> Aareal Bank Group</u>						
■ Revenues ²⁾	€ 746 mn	✓	Mid-single digit growth CAGR			
 Operating profit 	€ -75 mn		€ ~300 mn ¹⁾ Incl. positive impact of VCP			
 RoE post tax Group 	-3.5%		~8% ³⁾			
 Dividend policy 	Announced	Unchanged, 50% base	e dividend plus 20-30% sup	plementary dividend ⁴⁾		
<u>Aareal Bank</u>						
■ CIR SPF ⁵⁾	44%		<40%			
<u>Aareon</u>						
Revenue	€ 258 mn	✓	10% CAGR			
 Adj. EBITDA 	€ 62 mn	✓		€ ~135 mn Achieve rule of 40		
		EBITDA from M&A on top				

- 1) Excluding any potential acquisitions, and subject to the Covid-19 crisis being fully overcome by then
- 2) Net interest income and net commission income
- 3) 15% CET 1 reference ratio (Basel IV, phase-in, revised IRBA) exceeding the market average as a reference; excluding any potential acquisitions; subject to the Covid-19 crisis being fully overcome by then
- 4) Subject to ECB approval according to conditions mentioned on page 68
- 5) Excluding bank levy

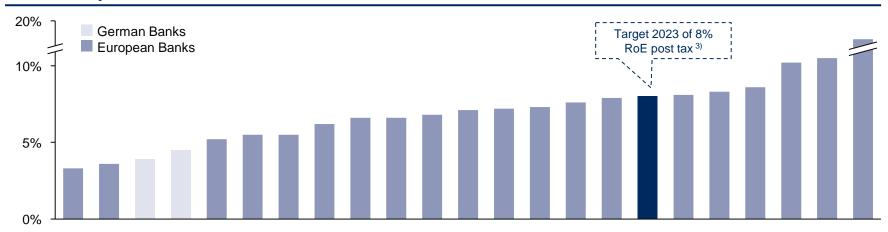


2023 Target RoE post tax above peers...

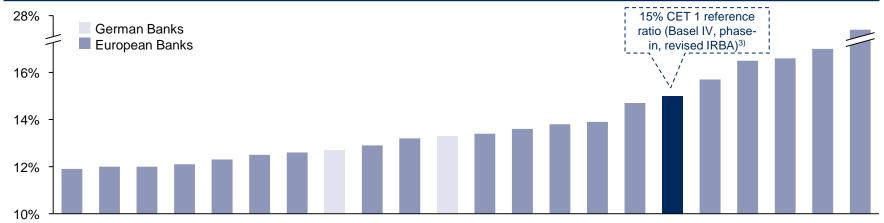
Published SOS1

...despite higher CET1 Ratio

2023 RoE post tax - Broker estimates¹⁾



2023 CET1 Ratio - Broker estimates²⁾



- 1) Euro Stoxx Banks as of 18.02.2021, Average FactSet Consensus, where available: EPS divided by average book value per share (Source: Factset)
- 2) Euro Stoxx Banks as of 18.02.2021, Average FactSet Consensus, where available: (Source: Factset)
- 3) 15% CET 1 reference ratio (Basel IV, phase-in, revised IRBA) exceeding the market average as a reference; excluding any potential acquisitions; subject to the Covid 19 crisis being fully overcome by then

Agreal



Published Feb 2021

Strengthening ESG as an integral part of our DNA by refining our strategy and setting ambitious goals and targets

	by 2021	and beyond
Strategy Development & Implementation	■ ESG targets for long-term compensation schemes in place	Quantitative measures ¹⁾
	by 2021	and beyond
Attractive Employer Green Offering Transparency	 Feedback Culture: Frequent employee surveys and disclosure Young Talent Management Lifelong learning: Learning@Aareal 	External recognition ¹⁾ Top-Employer, Fair Pay, Gender Equality
	by 2021	and beyond
Green Offering	■ ESG product offering (lending, funding)	No. of products ¹⁾
	Establish Expand	
	by 2022	and beyond
Transparency	 Continued improvement of extent, level of detail and quality of ESG-data for our CREF portfolio together with our clients 	Full ESG transparency ¹⁾

¹⁾ e.g. Building certificates (i.e. DGNB, BREEAM, HQE, LEED, NABERS) or energy-performance certificates based on an ongoing dialogue with our clients as well as research in external databases



Green Properties and of approx. EUR 4.8 bn* (as of 12/2021) Green Asset Pool


Green Properties and Green Asset Pool (in mn)



- 64% of all "Verified Green Properties" activated into Aareal Banks Green Asset Pool as of 12/2021
- Offices with 62% highest share and Hotel with 5% lowest share in property type of Aareal's Green Asset Pool
- Green Asset Pool well diversified through Aareal's business regions across the world

Green Asset Pool by Property Type







^{*}all data used relates to exposure to properties

Dividend Policy

Aareal

Dividend Policy and BVPS-development

Base Dividend¹⁾

Distribute **approx. 50%** of the earnings per ordinary share (EpS) as base dividend

Potential Supplementary Dividend¹⁾

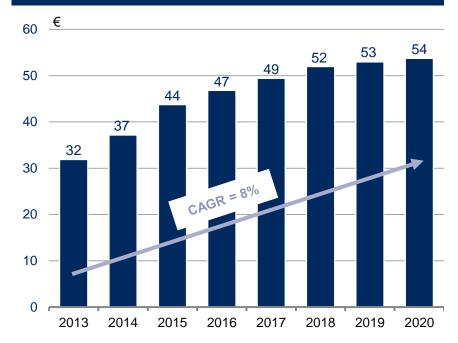
A supplementary dividend **up to 20 - 30%** of the EpS to be considered, if

- No material deterioration of the environment (with longer-term and sustainably negative effects) and
- No material changes in regulation incl. sufficient capital buffers in a forward looking perspective and
- No attractive investment opportunities and
- No positive growth environment beyond current planning

For FY 2021, payable in 2022:

Further development of Covid-19 and above-mentioned factors to be considered regarding supplementary dividend

Significant book value per share growth incl. dividend





Attractive dividend policy and significant book value growth created sustainable value for Aareal and hence our shareholders

1) ECB approval required



AT1: ADI of Aareal Bank AG

Aareal

Interest payments and ADI of Aareal Bank AG

Available Distributable Items (as of end of the relevant year)

€mn		31.12. 2017		31.12. 2019	31.12. 2020
Net Retained Profit Net income Profit carried forward from previous year Net income attribution to revenue reserves	122 122 - -	147 147 -	126 126 -	120 120 -	90 90 - -
+ Other revenue reserves after net income attribution	720	720	720	720	840
= Total dividend potential before amount blocked ¹⁾	842	870	846	840	930
 ./. Dividend amount blocked under section 268 (8) of the German Commercial Code ./. Dividend amount blocked under section 253 (6) of the German Commercial Code 	235 28	283 35	268 42	314 40	320 43
= Available Distributable Items ¹⁾	579	552	536	486	566
+ Increase by aggregated amount of interest expenses relating to Distributions on Tier 1 Instruments ¹⁾	46	32	24	23	21
 Amount referred to in the relevant paragraphs of the terms and conditions of the respective Notes as being available to cover Interest Payments on the Notes and Distributions on other Tier 1 Instruments¹⁾ 	625	584	560	509	587

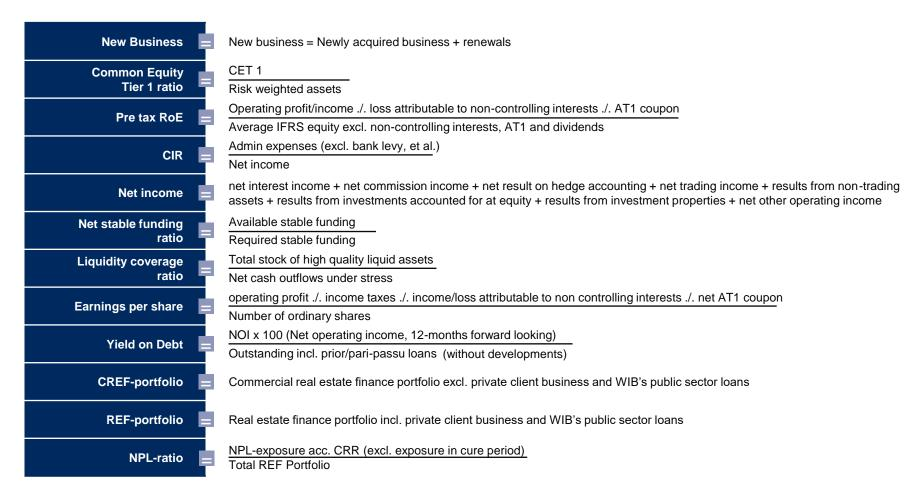


¹⁾ Unaudited figures for information purposes only

Definitions and contacts



Definitions





Contact

Alexander Kirsch

Director – TR, Solutions, Funding & Debt IR

T 0611 348 3858

M 0171 866 7081

E <u>alexander.kirsch@aareal-bank.com</u>

Hendrik Enzesberger

Analyst – TR, Solutions, Funding & Debt IR

T 0611 348 3889

E <u>hendrik.enzesberger@aareal-bank.com</u>

Julia Taeschner

Group Sustainability Officer
Director – Investor Relations

T 0611 348 3424

M 0172 619 9756

E julia.taeschner@aareal-bank.com

Funding Requests: funding@aareal-bank.com





Disclaimer

© 2021 Aareal Bank AG. All rights reserved.

This document has been prepared by Aareal Bank AG, exclusively for the purposes of a corporate presentation by Aareal Bank AG. The presentation is intended for professional and institutional customers only.

It must not be modified or disclosed to third parties without the explicit permission of Aareal Bank AG. Any persons who may come into possession of this information and these documents must inform themselves of the relevant legal provisions applicable to the receipt and disclosure of such information, and must comply with such provisions. This presentation may not be distributed in or into any jurisdiction where such distribution would be restricted by law.

This presentation is provided for general information purposes only. It does not constitute an offer to enter into a contract on the provision of advisory services or an offer to purchase securities. Aareal Bank AG has merely compiled the information on which this document is based from sources considered to be reliable — without, however, having verified it. The securities of Aareal Bank AG are not registered in the United States of America and may not be offered or sold except under an exemption from, or pursuant to, registration under the United States Securities Act of 1933, as amended. Therefore, Aareal Bank AG does not give any warranty, and makes no representation as to the completeness or correctness of any information or opinion contained herein. Aareal Bank AG accepts no responsibility or liability whatsoever for any expense, loss or damages arising out of, or in any way connected with, the use of all or any part of this presentation. The securities of Aareal Bank AG are not registered in the United States of America and may not be offered or sold except under an exemption from, or pursuant to, registration under the United States Securities Act of 1933, as amended.

This presentation may contain forward-looking statements of future expectations and other forward-looking statements or trend information that are based on current plans, views and/or assumptions and subject to known and unknown risks and uncertainties, most of them being difficult to predict and generally beyond Aareal Bank AG's control. This could lead to material differences between the actual future results, performance and/or events and those expressed or implied by such statements.

Aareal Bank AG assumes no obligation to update any forward-looking statement or any other information contained herein.





Thank you.

